## SAP Concur Release Notes

# **Shared Changes**

Includes cross-product and site-wide changes for: Professional Edition, Standard Edition, and Small Business Edition

Month	Audience
Release Date: January 19, 2024 Initial Post: Friday, January 19, 2024	Client FINAL

# Contents

Release Notes 1
Home Page2
**Ongoing ** SAP Concur Homepage Changes2 All Products   All Editions
In-Product Help4
Link to Service Description Guide to be Removed from Help4 All Products   All Editions
Profile Settings / Security6
**Ongoing** Temporary Security Changes to User Profile
Travel, Expense, Invoice, Request   Professional & Standard
SAP Concur Integrations7
Microsoft Dynamics 365 Business Central Fields Updated7 Expense, Invoice   Professional & Standard
SAP Cloud Identity Services into SAP Concur
SAP Concur User Assistance10
**Ongoing** Links From the SAP Concur Solutions UI to Product Documentation Being Removed
Translations Available for Security Content12 All Products   All Editions
SAP Fiori Themes13
**Ongoing** SAP Fiori Horizon Themes for Concur Mobile and Web13 All Products   All Editions
Planned Changes 18
Authentication18
**Planned Changes** HMAC Authentication to be Decommissioned

Import/Extract19
**Planned Changes** User Data Extract Feature19 Travel w/Expense, Expense, Invoice, Request   Professional & Standard
SAP Concur20
**Planned Changes** New SAP Concur Brand Logo
SAP Concur User Assistance21
**Planned Changes** SAP Concur Product Documentation Moving to the SAP Help Portal
All Product   All Editions
Sign-In Page24
**Planned Changes** Hide/Show Password Icon24 All Products   All Editions
Client Notifications 25
Accessibility25
Accessibility Enhancements25
Gender Diversity25
In-Product User Assistance25
Client Customized Content25
Subprocessors
SAP Concur Non-Affiliated Subprocessors
Supported Browsers26
Supported Browsers and Changes to Support26
Additional Release Notes and Other Technical Documentation
Online Help27
SAP Concur Support Portal – Selected Users27

# Legal Disclaimer

The information in this presentation is confidential and proprietary to SAP SE or an SAP affiliate company and may not be disclosed without the permission of SAP SE or the respective SAP affiliate company. This presentation is not subject to your license agreement or any other service or subscription agreement with SAP SE or its affiliated companies. SAP SE and its affiliated companies have no obligation to pursue any course of business outlined in this document or any related presentation, or to develop or release any functionality mentioned therein. This document, or any related presentation and SAP SE or an SAP affiliate company's strategy and possible future developments, products and or platforms directions and functionality are all subject to change and may be changed by SAP SE and its affiliated companies at any time for any reason without notice. The information in this document is not a commitment, promise or legal obligation to deliver any material, code or functionality. This document is provided without a warranty of any kind, either express or implied, including but not limited to, the implied warranties of merchantability, fitness for a particular purpose, or non-infringement. This document is for informational purposes and may not be incorporated into a contract. SAP SE and its affiliated companies assume no responsibility for errors or omissions in this document, except if such damages were caused by SAP SE or an SAP affiliate company's willful misconduct or gross negligence.

All forward-looking statements are subject to various risks and uncertainties that could cause actual results to differ materially from expectations. Readers are cautioned not to place undue reliance on these forward-looking statements, which speak only as of their dates, and they should not be relied upon in making purchasing decisions.

# **Release Notes**

This document contains shared release notes and planned changes. Shared release notes and planned changes document features and changes that apply to SAP Concur solutions site-wide or to multiple SAP Concur products and services. They include but are not limited to:

- Security-related features and changes such as annual security certificate renewals and changes in support for security ciphers and protocols.
- Site-wide UI features and changes such as changes to the home page, changes to the site header or footer, or the implementation of new site-wide UI themes.
- Sign-in process features and changes such as the addition or removal of signin features, URL changes, and domain name changes.
- Production and test environment features and changes.
- Global settings or administration page features and changes such as the addition of new site-wide settings or changes to the design of the administration pages.
- Changes to processes such as where and when release notes are published.

For New Features and Changes that apply to a single product and/or service see the release notes for that product or service. Links to the product and service-specific release notes can be found on the following pages:

- Professional Edition
- Standard Edition

## **Home Page**

## **\*\*Ongoing \*\* SAP Concur Homepage Changes**

Information First Published	Information Last Modified	Feature Target Release Date
December 4, 2020	January 19, 2024	Q4 2021 – January/February 2024
Any changes since the prev	ious monthly release are highlighted	in yellow in this release note.

#### **Applies to:**

#### All Products | All Editions

#### Overview

In Q4, 2021, SAP Concur began redirecting clients to a new homepage. The appearance of the new homepage is identical to the previous SAP Concur homepage. The new homepage has enhanced functionality when services become temporarily unavailable.

The roll out of the new homepage is phased:

**Phase 1:** In October of 2021, SAP Concur began redirecting Concur Expense, Concur Invoice, and Concur Request clients in the US Datacenter to the new homepage.

**Phase 2:** In December 2021, SAP Concur began redirecting Concur Expense, Concur Invoice, and Concur Request clients in the EU Datacenter to the new homepage.

**Phase 3:** In late January/early February 2024, SAP Concur will begin redirecting the remaining clients in the US and EU datacenters to the new homepage. The remaining clients include those with Concur Travel standalone or Concur Travel with Expense, Invoice, and/or Request.

#### BUSINESS PURPOSE / CLIENT BENEFIT

This change ensures that the SAP Concur homepage is available even when some services are unavailable and improves the consistency of the sign in experience.

#### What the User Sees

With the old homepage, when a user signs into their SAP Concur products, they see their homepage.

**NOTE:** The appearance of the homepage varies depending on which products and services are enabled for the client and the permissions assigned to the user.

#### **Example Home Page**

SAP Concur C Home -			⑦ CS
SAP Concur 🖸	+ 02 New Authorization Requests	00 00 01 Invoices Available Open Expenses Reports	
My Tasks			
00 Required Approvals →	<b>00</b> Available Expenses $\rightarrow$	01 Open Reports -	<b>&gt;</b>
Great! You currently have no approvals.	You currently have no available expenses.	Travel Expense	
THE BEST RUN SAP CONC	cur 🖸		

If some products or services are unavailable while other products and services are up and running, a modified version of the user's homepage similar to the following appears:

ALERTS			
able to use some services. The tiles below show green if the service by clicking You may try using a service by clicking	t unfortunately one or more of our services and ice appears to be working, and red if the service g its tile or the associated menu option. Services le, you can log out and try again at a later time.		we work to fix the outage, you still may be
MY APPLICATIONS	•	٠	×
Home	Requests	Travel	Expense
Invoice	App Center		

After a client is migrated to the new homepage, if one or more services are unavailable, when a user signs in to their SAP Concur products, they will see the usual homepage, but if the user navigates to a page for a service that is unavailable, they will see a page similar to the following:

Invoice Manager му таѕкѕ		
Required Approvals Sorry, something went wrong.		

After migration to the new homepage, if all services are available, this change is transparent to the user and they see a homepage that is identical to the premigration homepage.

#### Configuration / Feature Activation

This change occurs automatically; there are no configuration or activation steps.

## **In-Product Help**

## Link to Service Description Guide to be Removed from Help

Information First Published	Information Last Modified	Feature Target Release Date
December 1, 2023	January 12, 2024	January 16 – 19, 2024
Any changes since the prev	ious monthly release are highlighted	in yellow in this release note.

#### Applies to:

All Products | All Editions

#### Overview

Between January 16 and January 19, 2024, SAP Concur will remove the link to the Service Description Guide from the Help menu in SAP Concur solutions.

#### BUSINESS PURPOSE / CLIENT BENEFIT

The *SAP Concur Service Description* guide is now available from the <u>SAP Trust</u> <u>Center</u>, so the link within SAP Concur Solutions is no longer necessary.

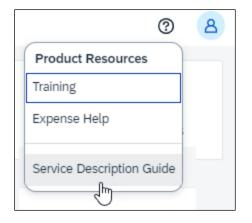
#### End-User Experience

The end user will no longer see a link to the SAP Concur Service Description Guide in  $\ensuremath{\textbf{Help}}.$ 

#### Before Example

0	8
Product Resources	
Training	
Expense Help	
SAP Concur Community	
Service Description Guide	

#### After Example



#### Configuration / Feature Activation

This change will occur automatically.

## **Profile Settings / Security**

## **\*\*Ongoing\*\* Temporary Security Changes to User Profile**

Information First Published	Information Last Modified	Feature Target Release Date
July 6, 2023	December 8, 2023	June 28, 2023
Any changes since the prev	ious monthly release are highlighted i	n yellow in this release note.

#### Applies to:

#### Travel, Expense, Invoice, Request | Professional & Standard

#### Overview

The evolving cybersecurity landscape requires that SAP Concur temporarily adopt the following security measures when editing the following profile options for an end-user:

#### End User Experience

#### Email 1

- If an end user changes an email address in the Email Addresses section of the My Profile - Personal Information page, a confirmation email is sent to both the old and updated email addresses. For example, if a user changes the email address associated with Email 1, a confirmation email is sent to both the previous (changed) and new Email 1 addresses. And if the Email 2 email address is changed, a confirmation email is sent to both the old and new Email 2 email addresses.
- Existing profile settings that prevent the email change notification from being sent are ignored and the emails are sent to the end-user as stated in the previous bullet.

#### Last Name

- End users who sign in via SSO: End users who sign in to SAP Concur Solutions via SSO can update the Last Name field on the My Profile -Personal Information page.
- End users who sign in using a username and password: The system prevents users who sign in using a username and password from updating the Last Name field on the My Profile Personal Information page. An administrator can change the information in the Last Name field through the User Administration page.

#### Administrator Experience

- Administrators can still change the Last Name field of a user's profile through the User Administration page.
- Administrators can also continue to update the **Last Name** field of a user's profile through the Concur API, import file, and feed options.

#### BUSINESS PURPOSE / CLIENT BENEFIT

These changes help to ensure the integrity of SAP Concur client data.

#### Accounts Disabled by SAP Concur

During routine monitoring activities, SAP Concur may notice abnormal changes to user profiles including name, primary email address, secondary email address, and potentially fraudulent travel bookings. The accounts within your environment that may be linked to fraudulent activity may be disabled. To reenable these accounts, please work directly with your account administrator, or SAP Concur Support. We encourage all clients to adhere to strong password security measures and configurations. For further information, please visit the Password Security article on the SAP Help Portal <u>Password Security | SAP Help Portal</u>.

#### Configuration / Feature Activation

This security change is enforced by default for all applicable products. No change to this behavior is available to the client at this time and the client will be notified of any changes they may need to make in a future release.

**IMPORTANT:** These changes are temporary and will be reversed in the future: clients will be informed of these changes in a subsequent release.

## SAP Concur Integrations

## **Microsoft Dynamics 365 Business Central Fields Updated**

Information First Published	Information Last Modified	Feature Target Release Date
January 19, 2024		Late 2023
Any changes since the previous monthly release are highlighted in yellow in this release note.		

#### Applies to:

#### Expense, Invoice | Professional & Standard

#### Overview

For clients with the Microsoft Dynamics 365 Business Central integration with SAP Concur, the accounting fields on the **Accounting** page have been updated.

For more information, refer to the <u>Shared: Microsoft Dynamics 365 Business</u> <u>Central Integration</u> setup guide.

#### BUSINESS PURPOSE / CLIENT BENEFIT

The updated fields better support the Microsoft Dynamics 365 Business Central integration with SAP Concur solutions.

#### Admin Experience

When the admin navigates to the **Accounting** page in SAP Concur solutions, they see the new field labels.

#### **Example of Previous Fields**

Accounting
• Important Accounting Information We recommend filling them out with someone who is familiar with your accounting practices.
AccountingyFields
We use this information to populate field values in your accounting file which can be either exported or synced with your accounting software.
How do you want credit card transactions to post into your * @ ERP? Bill
Credit Card
Clearing Account Code 🚱
Employee Advances
Vendor Information
If you have your credit card program set up as a Supplier in your accounting system enter the Supplier Name here. Use the File Export Configuration tool to add this field to your accounting extract if needed.
Vendor Name for Card Program *
American Express
Posting Date * 🚱
Processor Approval Date
O Report Create Date
Report Submit Date

#### Example of Updated Fields

Accounting			
	Accounting Informati	ON someone who is familiar with your accounting practices.	
Accounting Fie	lds		
We use this information	to populate field values in your acc	ounting file which can be either exported or synced with your accounting software.	
How do you want credit ERP?	ard transactions to post into your * 🌘		
Business Central \	endor for the Card Issuer		
Clearing Account Code	3		
Other Receivables	~		
Vendor Informa	ition	-	
	card program set up as a Supplier ir ration tool to add this field to your a	your accounting system enter the Supplier Name here. Use counting extract if needed.	
Vendor Name for Card P	ogram *		
Wide World Import	ers 🗸		
		Save	Cancel

#### Configuration / Feature Activation

This change occurred automatically.

### SAP Cloud Identity Services into SAP Concur

Information First Published	Information Last Modified	Feature Target Release Date				
November 9, 2023	January 19, 2024	Phase 1 - January 16, 2024				
Any changes since the previous monthly release are highlighted in yellow in this release note.						

#### Applies to:

#### Expense, Invoice, Request, Travel & Expense | Professional & Standard

#### Overview

SAP is making it easier for you to integrate identity and access management (IAM) between systems. As of January 16, 2024, SAP Cloud Identity Services, including Identity Authentication and Identity Provisioning, are now available to SAP Concur customers who have purchased one of the SAP cloud solutions which bundle Identity Authentication and Identity Provisioning. The goal is to provide a seamless single sign-on (SSO) experience across SAP systems while ensuring that system and data access are secure. Both customers who use their own identity provider (third-party IdP) and those who don't have their own IdP can integrate with SAP Cloud Identity Services.

The provisioning of a tenant with Identity Authentication and Identity Provisioning services is triggered when a customer creates a case. Before creating a case, customers need to check with their SAP Concur account team to determine if they are eligible for provisioning of a tenant with Identity Authentication and Identity Provisioning services.

Once the tenant provisioning is completed, the customer can complete the configuration of Identity Authentication as SSO for SAP Concur and Identity Provisioning for SAP Concur as a target system from within the SAP Cloud Identity Services administration console.

**NOTE:** You must create a case to set up Identity Authentication and Identity Provisioning tenant provisioning for your SAP Concur entity even if you already have existing Identity Authentication and Identity Provisioning tenants from other SAP solutions.

For customers that have an existing tenant with Identity Authentication and Identity Provisioning services, the tenant will be reused. With the Identity Authentication and Identity Provisioning services, customers can configure Identity Authentication as single sign-on for centralized authentication and Identity Provisioning for seamless user management with SAP Concur products. This configuration will enable the creation and provisioning of users, as well as single sign-on (SSO) functionality to all SAP business applications.

This process supports the following configurations:

New or existing Concur Expense, Concur Request, Concur Invoice, and/or Concur Travel & Expense customers that have at least one existing tenant of SAP Cloud Identity Services **NOTE:** Concur Travel-only is not supported for Phase 1.

#### BUSINESS PURPOSE / CLIENT BENEFIT

Identity Authentication enables authentication and SSO for users in the cloud, simplifying user experience. Business users in cross-application business scenarios will only need to log in once versus maintaining a login for each application. Identity Authentication offers centralized security for authentication and SSO for protecting system-to-system communication.

Identity Provisioning manages identity lifecycle processes seamlessly by allowing clients to provision identities/users from a source system to SAP Concur. Maintaining users in multiple systems across a heterogeneous landscape will be obsolete.

Identity Provisioning is a centrally administered user management and identity provisioning service which is key for an end-to-end integration. Global User ID (or User UUID) is a unique id that helps to integrate user-related data across system boundaries seamlessly. Global User ID can either be created by the customer using Identity Authentication or it can be provided by the customer. Customers will benefit from the simple configuration and the central user management.

#### Configuration / Feature Activation

This integration is available for new or existing SAP Concur customers with Professional Edition or Standard Edition that also have existing SAP Cloud Identity Services.

For more information about SAP Cloud Identity Services into SAP Concur, including information about creating a case, refer to the <u>SAP Concur Bundle</u> and <u>SAP Concur Integration Scenario</u> topics in the SAP Help Portal.

## SAP Concur User Assistance

#### **\*\*Ongoing\*\* Links From the SAP Concur Solutions UI to Product Documentation Being Removed**

Information First Published	Information Last Modified	Feature Target Release Date					
May 12, 2023	January 12, 2024	Ongoing in 2023-2024					
Any changes since the previous monthly release are highlighted in yellow in this release note.							

Applies to:

#### All Products | All Editions

#### Overview

Some pages in the SAP Concur solutions UI include links to product documentation or other content. In June 2023, SAP Concur began removing these links. Work to remove the links will continue in 2024.

The SAP Help Portal is the central source for all product documentation, release notes, and other content. SAP Concur clients can use the <u>SAP Concur</u> page on the SAP Help Portal to find the complete library of SAP Concur solutions documentation.

#### BUSINESS PURPOSE / CLIENT BENEFIT

Because the links to product documentation from the SAP Concur solutions UI point to English-only content, the experience is not optimal for users that view the UI in languages other than English. In addition, direct links to a single document prevent the user from viewing and navigating the entire content library.

To align with SAP best practices, in June 2023, SAP Concur began removing direct links from the SAP Concur solutions UI that point to product documentation on concurtraining.com. This process will continue in 2024.

#### Admin and End-User Experience

SAP Concur solutions UI pages with links to product documentation will be updated to remove the links.

#### Example

Company Admin Home	User Import					
Company Admin	Upload File Review Import Results					
User Administration	The User Import can be used to import new users and update existing user information. The User Import requires Microsoft Excel and a user import template formatted to your organization's specifications.					
User Administration Add User Self-Registration Setup Self-Registration Approval	To download the user import base template: 1. Make sure all other Excel spreadsheets are closed. 2. Click on one of the following template link:					
Send Mobile Instructions User Permissions	User Import Information, Credit Card Information, Bank Account Information. 3. Save the file to your computer. 4. Open the file using Microsoft Excel.					
Data Retention	You can enter user data directly in this file, or use it as a guide to generate the user import spreadsheet.					
Data Retention	Note: all cells in the spreadsheet must be formatted as text to prevent loss of data. Refer to the User Guide for detailed information on how to populate the spreadsheet.					
	1. Click Browse					
	<ol> <li>Locate the user import spreadsheet and click <b>Open</b>.</li> <li>Click <b>Upload Your Data</b></li> </ol>					
	Choose File No file chosen Upload Your Data					

#### Configuration / Feature Activation

This change is being made in phases, starting in 2023 and continuing in 2024.

## **Translations Available for Security Content**

Information First Published	Information Last Modified	Feature Target Release Date				
January 19, 2024		February 5, 2024				
Any changes since the previous monthly release are highlighted in yellow in this release note.						

#### Applies to:

#### All Products | All Editions

#### Overview

When the January translations are published, typically two weeks after the English content is published, the <u>Protect Your SAP Concur Cloud</u> deliverable will be available in six additional languages:

- Chinese Simplified
- French
- German
- Japanese
- Portuguese for Brazil
- Spanish

#### **BUSINESS PURPOSE / CLIENT BENEFIT**

This change improves the usability of the content.

#### End-User Experience

When a customer chooses a language from the language list, the content on the page will be presented in the chosen language.

SAP Help Portal (	Documentation)		Browse by Produc
Home > SAP Concur Security > Protect Your SAP Concur Cloud > Pro Protect Your SAP Concur		Available Languages:	
↓≣ ↑ <sup>−</sup> ≪		English Chinese Simplified (简体中文)	
Using Online Help Legal Notice	Protect Y	French (Français) German (Deutsch) Japanese (日本語)	ır Cloud
V Protect Your SAP Concur Cloud	Security has always b	Portuguese for Brazil (Português do Brasil)	omplete product life:
<ul><li>&gt; Security Recommendations</li><li>&gt; Data Retention</li></ul>	As a Software-as-a-Se aspects that might rec	Spanish (Español) uuire business decisions are mana	takes care of infrastr ged by the customer.

#### Configuration / Feature Activation

This change occurs automatically.

## **SAP Fiori Themes**

## **\*\*Ongoing\*\* SAP Fiori Horizon Themes for Concur Mobile and Web**

Information First Published	Information Last Modified	Feature Target Release Date				
February 10, 2023	January 19, 2024	Phased release: May 2023 through April 10, 2024				
Any changes since the previous monthly release are highlighted in yellow in this release note.						

#### **Applies to:**

#### All Products | All Editions

#### Overview

SAP Concur has adopted the SAP Fiori with Horizon visual design theme family as the default appearance for SAP Concur solutions.

Implementation of the SAP Fiori with Horizon visual design theme impacts the look and feel of SAP Concur solutions by updating fonts, font sizes, icons, colors, and shapes. In addition, in both the SAP Concur mobile and web UI, navigation from the home page is slightly modified.

Introduction of the new design themes has been phased beginning on May 20, 2023. SAP Concur plans to fully implement the new themes, decommissioning the current, legacy (Gateway) theme, on April 10, 2024.

NOTE: The legacy (Gateway) theme is not available to new clients. New clients automatically default to the Fiori for Horizon Morning Horizon theme.

#### **BUSINESS PURPOSE / CLIENT BENEFIT**

These changes improve the overall user experience, better support accessibility features, and help provide a consistent user experience across all SAP products.

#### Admin Experience

#### MOBILE

SAP Concur has implemented SAP Fiori with Horizon in the Mobile app.

#### WEB UI

SAP Concur began implementing SAP Fiori with Horizon themes in phases beginning in May 2023:

**Phase 1 – May 20, 2023, and June 22, 2023**: On May 20, 2023, SAP Concur implemented **Theme Settings** for SAP Concur Professional edition clients and for most Standard edition clients. On June 22, 2023, **Theme Settings** were enabled for the remaining Standard edition clients.

During phase 1, admins with the required permissions accessed **Theme Settings** to choose between the following options:

- Legacy Concur UI: End users only see the legacy Concur Gateway theme.
- Legacy Concur UI and Fiori Horizon: End users see the legacy Concur Gateway theme by default. On the **Profile Settings > System Settings** page, they can choose between the Concur Gateway theme, Morning Horizon, Evening Horizon, and high contrast themes.
- Fiori Horizon: End users see Morning Horizon by default. On the Profile Settings > System Settings page they can choose between the Morning Horizon, Evening Horizon, and high contrast themes.

~	Legacy Concur UI Users only see Concur Gateway theme
0	Legacy Concur UI and Fiori with Horizon
	Users can choose between Concur Gateway, Morning Horizon, Evening Horizon and high contrast themes
	Default theme: Concur Gateway
0	Fiori with Horizon
	Users can choose between Morning Horizon, Evening Horizon and high contrast themes
	Default theme: Morning Horizon
_	

Phase 2 – Beginning October 2, 2023: On October 2, 2023, SAP Concur began setting Morning Horizon as the default SAP Concur UI theme for most clients.

**NOTE:** Clients in the China Datacenter entered Phase 2 on January 8, 2024. As of January 8, 2024, these clients will proceed to Phase 3 on April 10, 2024, as documented in the sections that follow.

New clients automatically default to the Morning Horizon theme. Existing SAP Concur client admins have access to **Theme Settings** and can revert to the legacy Concur Gateway theme.

**NOTE:** Admins for preexisting Concur entities can choose either the legacy Concur Gateway theme or SAP Horizon for Fiori themes. A hybrid option that enables both sets of themes is not available.

**Phase 3 – April 10, 2024:** SAP Concur plans to decommission the legacy Concur Gateway theme. When it is decommissioned, Morning Horizon will become the

default theme and end users will be able to choose between Morning Horizon, Evening Horizon, and high contrast themes. The Gateway theme and **Theme Settings** will no longer be available. Users who have not yet enabled Horizon for Fiori themes will automatically be switch to Morning Horizon.

**NOTE: Clients with SAP Fiori Quartz themes**: On October 2, 2023, SAP Concur will decommission the SAP Fiori 3 Quartz themes and clients with SAP Fiori 3 Quartz themes will automatically default to the SAP Fiori with Horizon visual themes.

#### Implementation Schedule for Clients with Concur Budget

Currently, some screens in Budget are not fully compatible with Horizon for Fiori themes.

**NOTE:** This does not impact SAP Concur mobile app. Budget clients already have access to the new theme on the mobile app.

To address this issue, clients with Budget will be migrated to the new themes on the following schedule:

**Phase 1 – October 2023:** During phase 1, Budget clients can opt in to the Horizon for Fiori themes. The opt-in phase will last approximately 90 days.

**Phase 2 – January 8, 2024:** on January 8, 2024, Morning Horizon will become the default SAP Concur UI theme for clients with Budget. The process of updating all existing SAP Concur clients to the new default setting might take some time.

**NOTE:** New clients with Budget will automatically default to the Morning Horizon theme. The legacy (Gateway) theme is not available to new clients.

When Morning Horizon becomes the default UI theme for clients with Budget in January, existing SAP Concur client admins will have access to **Theme Settings** and will be able to revert to the legacy Concur Gateway theme.

NOTE: As of January 8, when Morning Horizon becomes the default UI theme for clients with Budget, there will no longer be a hybrid option in Theme Settings. Client must configure either the legacy (Gateway) theme or the default Horizon for Fiori themes.

**Phase 3 – April 10, 2024:** On April 10, 2024, SAP Concur plans to decommission the legacy Concur Gateway theme for all clients, including clients with Budget. When it is decommissioned, Morning Horizon will become the default theme and end users will be able to choose between Morning Horizon, Evening Horizon, and high contrast themes.

#### TMC Experience

The **Theme Settings** page is available in Global View.

#### End User Experience

With the SAP Fiori with Horizon visual design themes, the overall look of SAP Concur solutions is updated with new fonts, icons, colors, and shape design.

#### LEGACY PAGE DESIGN EXAMPLE

SAP Concur C	Requests	Travel	Expense	Invoice	Approvals	Reporting <del>-</del>	App Center		Administr	ration •   Help • Profile • 💄
SAP Concu	ır C				+ New	00 Required Approvals	03 Authorization Requests	00 Invoices	<b>00</b> Available Expenses	01 Open Reports

#### SAP FIORI WITH HORIZON DESIGN EXAMPLE

SAP Concur 🖸 Home 🗸						0	8
SAP Concur C	+ New	<b>00</b> Required Approvals	03 Authorization Requests	<b>00</b> Invoices	<b>00</b> Available Expenses	<b>01</b> Open Reports	

Navigation from the SAP Concur home page is also slightly modified so that it is simpler and more consistent with other SAP products.

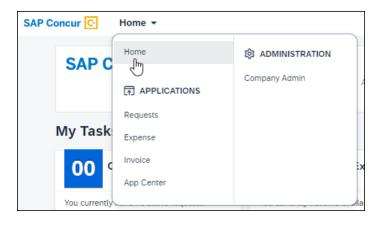
#### LEGACY HOME PAGE NAVIGATION

With the legacy theme, navigation from the home page relies on product tabs and the **Administration** menu.

SAP Concur 🖸	Requests	Travel	Expense	Invoice	Approvals	Reporting -	App Center		Administ	ration +   Help + Profile + 💄
SAP Concur	Ċ				+ New	00 Required Approvals	03 Authorization Requests	00 Invoices	00 Available Expenses	Open Reports

#### SAP FIORI WITH HORIZON HOME PAGE NAVIGATION

With the SAP Fiori with Horizon visual design theme, navigation from the Concur home page to Concur product and administration pages is consolidated in the **Home** menu.



#### Configuration / Feature Activation

SAP Concur is implementing these changes through a phased approach that began in May 2023 and is targeted to be completed in April 2024.

# **Planned Changes**

The following features and changes are targeted for future releases. SAP Concur solutions reserves the right to postpone implementation of – or completely remove – any enhancement/change mentioned here.

## Authentication

## **\*\*Planned Changes\*\* HMAC Authentication to be Decommissioned**

Information First Published	Information Last Modified	Feature Target Release Date				
December 1, 2023		Q3 2024				
Any changes since the previous monthly release are highlighted in yellow in this release note.						

#### Applies to:

#### All Products | All Editions

#### Overview

SAP Concur support for Hash-Based Message Authentication Code (HMAC) was deprecated in July 2021. In Q3 of 2024 the HMAC service will be decommissioned and authentication to SAP Concur solutions through HMAC will no longer work.

SAP Concur provides a Single Sign-On self-service option that enables client admins to setup their SAML v2 connections without involving an SAP Concur support representative. SAML v2 supports the use of multiple identity providers.

For more information about the Single Sign-On self-service option, refer to the <u>Shared: Single Sign-On Overview</u> and the <u>Shared: Single Sign-On Setup</u> <u>Guide</u>.

#### ACTION REQUIRED

If you are already using SSO or another supported authentication method other than HMAC, you do not need to take any action.

If you are using only HMAC to access SAP Concur solutions, to avoid disruption of service, you must update your authentication method before HMAC is decommissioned in Q3 of 2024.

If users attempt to authenticate to SAP Concur solutions through HMAC after the HMAC service is decommissioned in Q3 of 2024, they will be denied access.

#### BUSINESS PURPOSE / CLIENT BENEFIT

This change provides better security and improved support for users logging in to SAP Concur products and services.

#### Configuration / Feature Activation

This change will occur automatically.

More information about this change will be provided in future release notes.

## Import/Extract

## \*\*Planned Changes\*\* User Data Extract Feature

Information First Published	Information Last Modified	Feature Target Release Date	
January 19, 2024		Future Release	
Any changes since the previous monthly release are highlighted in yellow in this release note.			

#### Applies to:

Travel w/Expense, Expense, Invoice, Request | Professional & Standard

#### Overview

In a future release, SAP Concur plans to implement a feature that enables a company administrator with either the Import/Extract Administrator or Import/Extract Monitor role to extract user data. The user data extract feature will be available from the **User Data Extracts** tab on the **Import/Extract Monitor** and **Import/Extract Administrator** pages.

NOTE: With the January 2024 release, in preparation for the release of the user data extract feature, the User Data Extracts tab was added to the Import/Extract Monitor and Import/Extract Administrator pages and is visible to administrators with permission to view those pages. This tab is not currently functional.

#### BUSINESS PURPOSE / CLIENT BENEFIT

When it becomes available, the user data extract feature will enable client administrators to request and download user data without requiring that they contact SAP Concur support for assistance.

#### Configuration / Feature Activation

This change will occur automatically; The new tab and future feature are only visible to client administrators with the required roles.

More information about this feature will be added in future release notes.

## **SAP Concur**

## **\*\*Planned Changes\*\* New SAP Concur Brand Logo**

Information First Published	Information Last Modified	Feature Target Release Date
January 12, 2024		February 16, 2024
Any changes since the previous monthly release are highlighted in yellow in this release note.		

#### Applies to:

#### All Products | All Editions

#### Overview

On February 16, 2024, SAP plans to update the SAP Concur brand logo. The new logo will appear in all UI themes including the legacy Concur Gateway theme and all SAP Fiori with Horizon themes for SAP Concur.

#### BUSINESS PURPOSE / CLIENT BENEFIT

With this update, the SAP Concur logo will better align with SAP branding.

#### User Experience

Users will see the updated logo in the SAP Concur UI.

**NOTE:** The SAP Concur logo differs slightly depending on the part of the UI you are viewing and the configured visual theme. For example, the background color will change if you switch from Fiori for Horizon Morning to Fiori for Horizon Evening.

#### Current Logo Example



Updated Logo Example



#### Configuration / Feature Activation

This change occurs automatically.

**NOTE:** SAP Concur will make this change on February 16, 2024, however, it might take a few days for the change to be deployed to all data centers.

## **SAP Concur User Assistance**

#### **\*\*Planned Changes\*\* SAP Concur Product Documentation Moving** to the SAP Help Portal

Information First Published	Information Last Modified	Feature Target Release Date
June 9, 2023	September 15, 2023	Q3 2024
Any changes since the previous monthly release are highlighted in yellow in this release note.		

#### Applies to:

#### **All Product | All Editions**

#### Overview

Currently, most SAP Concur product documentation is published to concurtraining.com. SAP Concur User Assistance is targeting the third quarter of 2024 to publish all product documentation (such as setup and user guides) to the <u>SAP Help Portal</u>.

- **NOTE:** Some SAP Concur product documentation, such as the monthly admin summaries and end user help topics, is already published to the <u>SAP Help</u> <u>Portal</u>. The <u>SAP Help Portal</u> also provides links to the product documentation published to concurtraining.com so clients are encouraged to bookmark and start using the SAP Help Portal now to access product documentation.
- **! IMPORTANT**: In 2024, after the product documentation is moved to the <u>SAP</u> <u>Help Portal</u>, links and bookmarks that point to the **tech\_pubs** folder on concurtraining.com will stop working. Please update your links and bookmarks to the <u>SAP Help Portal</u> (https://help.sap.com/docs/SAP\_CONCUR).

#### BUSINESS PURPOSE / CLIENT BENEFIT

The <u>SAP Help Portal</u> has improved search capabilities and there is a mechanism for clients to provide feedback. This change also aligns with SAP best practices for the publication of product documentation and prepares the content for future user assistance innovations.

#### Admin Experience

The SAP Concur solutions setup guides, user guides, and fact sheets will continue to be available from the concurtraining.com landing pages until the product documentation is moved to the <u>SAP Help Portal</u>.

Admins can find links to the full SAP Concur product documentation library from the <u>SAP Help Portal</u>.

Please be aware that during this transition there will be procedures and images that do not precisely match your implementation. For example, when SAP Fiori UI themes are implemented, home page navigation is consolidated under the SAP Concur **Home** menu.



For more information, refer to the <u>SAP Fiori with Horizon Visual Theme for</u> <u>SAP Concur Solutions</u> FAQ.

#### ACTION ITEM

Ensure that you update any custom configuration that you may have that references the **tech\_pubs** folder on concurtraining.com

(https://www.concurtraining.com/customers/tech\_pubs/\*) to point to the <u>SAP Help</u> <u>Portal (https://help.sap.com/docs/SAP\_CONCUR)</u> instead. Custom configuration that may be impacted by this change can come from several sources such as Training Admin, Company Info, and the new travel experience Configurable Message Boards.

#### End-User Experience

End users who access help topics from within SAP Concur solutions will not experience any changes because those help topics are already available from the <u>SAP Help Portal</u> through links provided in the products.

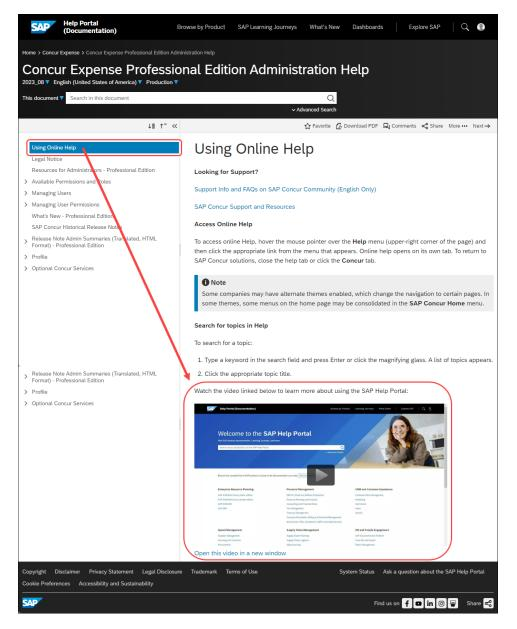
#### DOWNLOADING PDFs

Content available from the SAP Help Portal can be selected and downloaded as a custom PDF file. From the SAP Help Portal, click **Download PDF** > **Create Custom PDF**, select the desired topics from the left navigation pane, and click **Create PDF**.



For a video that includes these clicks, refer to the **Using Online Help** topic available from the SAP Help Portal.

#### Example



#### Configuration / Feature Activation

The location change will happen automatically; there are no configuration or activation steps.

The exact date that the product documentation will be available from the <u>SAP Help</u> <u>Portal</u> will be provided in future release notes.

## Sign-In Page

## **\*\*Planned Changes\*\* Hide/Show Password Icon**

Information First Published	Information Last Modified	Feature Target Release Date
January 12, 2024		Q1 2024
Any changes since the previous monthly release are highlighted in yellow in this release note.		

#### Applies to:

#### All Products | All Editions

#### Overview

In Q1 of 2024, SAP Concur plans to add an icon to the SAP Concur Sign-In page that will enable users to hide or show their password when they enter it during sign in.

#### BUSINESS PURPOSE / CLIENT BENEFIT

This change enables users to view the password they are entering to ensure it is correct or hide the password to ensure it cannot be seen by others.

#### End-User Experience

Users will see an "eye" icon near the password field. Clicking the icon will hide (display as asterisks) or show their password.

< Sign In	< Sign In
user@somedomain.com Password	user@somedomain.com Password userpassword
Sign In	Sign In
Forgot password	Forgot password
Need help signing in	Need help signing in
Learn about SAP Concur for your business	Learn about SAP Concur for your business

#### Configuration / Feature Activation

This change occurs automatically.

## Accessibility

## **Accessibility Enhancements**

SAP implements changes to better meet current Web Content Accessibility Guidelines (WCAG). Information about accessibility-related changes made to SAP Concur solutions is published on a quarterly basis. You can review the quarterly updates on the <u>Accessibility Updates</u> page.

## **Gender Diversity**

SAP Concur is committed to supporting gender diversity. Over time we plan to implement product changes to help ensure that SAP Concur solutions support gender non-binary users. These changes will include but are not limited to support for preferred names, non-binary gender options in travel preferences, and non-binary titles.

These planned changes reflect <u>SAP's commitment to supporting gender diversity</u> and enable gender non-binary users to enter consistent information when making travel arrangements and entering personal information into SAP Concur solutions.

Timelines and details about these ongoing changes will be provided in the <u>SAP</u> <u>Concur release notes</u>.

## **In-Product User Assistance**

## **Client Customized Content**

If your company creates customized content for SAP Concur solutions through a user assistance tool such as SAP Enable Now or Concur User Assistant by WalkMe, the changes described in these release notes might affect your customized content. SAP Concur recommends reviewing the monthly release notes for all of your SAP Concur solutions as well as the Shared Changes Release Notes to confirm whether any of the planned or released changes might impact your internal, customized content.

If any changes in a release impact your content, work with your internal teams to update your content accordingly.

## Subprocessors

#### SAP Concur Non-Affiliated Subprocessors

The list of non-affiliated subprocessors is available from the *SAP Sub-processors / Data Transfer Factsheets* page.

#### • To access the SAP Concur Sub-processors List:

- Click the following link to navigate to the SAP Sub-processors / Data Transfer Factsheets page: SAP Sub-processors / Data Transfer Factsheets
- 2. Sign in to the SAP Support Portal using your Support User ID (S-user) and password.

**NOTE:** SAP customers must sign in to the SAP Support Portal using their Support User ID (S-user) and password. For information about S-User IDs, <u>Your New Support User ID (S-user)</u> and to the <u>Learn All About S-</u> <u>User IDs</u> blog post.

- 3. On the *SAP Sub-processors / Data Transfer Factsheets* page, type "Concur" in the **Search** field.
- 4. In the **Title** column, click **SAP Concur Sub-processors List**.

If you have questions or comments, please reach out to: <u>Privacy-Request@Concur.com</u>

## **Supported Browsers**

#### Supported Browsers and Changes to Support

When changes to browser support are planned, information about those changes will also appear in the <u>Shared Planned Changes</u> release notes.

For information about supported browsers and planned changes to supported browsers, refer to the <u>Concur Travel & Expense Supported Configurations</u> guide.

# Additional Release Notes and Other Technical Documentation

## **Online Help**

You can access release notes, setup guides, user guides, admin summaries, supported configurations, and other resources via the in-product Help menu or directly on the SAP Help Portal.

To access the full set of documentation for your product, use the links in the SAP Concur **Help** menu, or visit the <u>SAP Concur solutions page</u>.

SAP	Help Portal (Documentation)		$\equiv$
	CONCUT English (United States of America) 🔻	ing.	
This product 🔻	Search in all documents related to this product	Q ✓ Advanced Search	
			🛧 Favorite 🛭 📽 Share

## **SAP Concur Support Portal – Selected Users**

Access release notes, webinars, and other technical documentation on the SAP Concur support portal.

If you have the required permissions, **Contact Support** is available on the SAP Concur **Help** menu and in the SAP Concur page footer.



Click **Contact Support** to access the SAP Concur support portal, then click **Resources**.

- Click **Release/Tech Info** for release notes, technical documents, etc.
- Click **Webinars** for recorded and live webinars.

# © 2024 SAP SE or an SAP affiliate company. All rights reserved.

No part of this publication may be reproduced or transmitted in any form or for any purpose without the express permission of SAP SE or an SAP affiliate company.

SAP and other SAP products and services mentioned herein as well as their respective logos are trademarks or registered trademarks of SAP SE (or an SAP affiliate company) in Germany and other countries. Please see <a href="http://global12.sap.com/corporate-en/legal/copyright/index.epx">http://global12.sap.com/corporate-en/legal/copyright/index.epx</a> for additional trademark information and notices.

Some software products marketed by SAP SE and its distributors contain proprietary software components of other software vendors.

National product specifications may vary.

These materials are provided by SAP SE or an SAP affiliate company for informational purposes only, without representation or warranty of any kind, and SAP SE or its affiliated companies shall not be liable for errors or omissions with respect to the materials. The only warranties for SAP SE or SAP affiliate company products and services are those that are set forth in the express warranty statements accompanying such products and services, if any. Nothing herein should be construed as constituting an additional warranty.

In particular, SAP SE or its affiliated companies have no obligation to pursue any course of business outlined in this document or any related presentation, or to develop or release any functionality mentioned therein. This document, or any related presentation, and SAP SE's or its affiliated companies' strategy and possible future developments, products, and/or platform directions and functionality are all subject to change and may be changed by SAP SE or its affiliated companies at any time for any reason without notice. The information in this document is not a commitment, promise, or legal obligation to deliver any material, code, or functionality. All forward-looking statements are subject to various risks and uncertainties that could cause actual results to differ materially from expectations. Readers are cautioned not to place undue reliance on these forward-looking statements, which speak only as of their dates, and they should not be relied upon in making purchasing decisions.

SAP Concur Release Notes		
Shared Ch	nanges	
Includes cross-product and site-wide changes for: Professional Edition, Standard Edition, and Small Business Edition		
Month	Audience	
Release Date: February 24, 2024 Initial Post: Friday, February 23, 2024	Client FINAL	

# Contents

Release Notes 1
File Transfer2
**Ongoing** New IP Addresses for DNS Endpoints2 All Products   All Editions
Financial Integration3
Manually Resync Large Amounts of Xero and QuickBooks Online Data
Home Page4
**Ongoing ** SAP Concur Homepage Changes
Import/Extract7
Add Test User Account Through Employee Import Record 3057 Expense, Invoice, Request   Professional Edition
Profile Settings / Security8
**Ongoing** Temporary Security Changes to User Profile
SAP Concur10
New SAP Concur Brand Logo10 All Products   All Editions
SAP Concur Integrations11
Funds and Grants Integration with Concur Solutions Now Supports SAP S/4HANA Cloud Public Edition
SAP Concur User Assistance12
**Ongoing** Links From the SAP Concur Solutions UI to Product Documentation Being Removed12 All Products   All Editions
SAP Fiori Themes13
**Ongoing** SAP Fiori Horizon Themes for Concur Mobile and Web13 All Products   All Editions

Sign-In Pa	age17
Hide/Sh	now Password Icon
User Admi	inistration19
Preferre	ed Name Field to be Added to User Admin Pages and Imports
Planned Cha	nges
Authentica	ation20
**Planr	ned Changes** HMAC Authentication to be Decommissioned
**Planr	ned Changes** Sign In To SAP Concur Without a Password
File Trans	fer22
**Planr	hed Changes** Cipher Security Policy Change for Clients and Vendors
Import/Ex	ctract23
**Planr	ravel w/Expense, Expense, Invoice, Request   Professional & Standard
SAP Concu	ır24
**Planr	hed Changes** New SAP Concur Outbound IP Addresses to be Added
SAP Concu	ır User Assistance25
	hed Changes** SAP Concur Product Documentation Moving to the SAP Help Portal
	All Product   All Editions
Client Notifi	cations
Accessibil	ity28
Accessil	bility Enhancements
Gender Di	versity28
Gender	Diversity Planned Features and Changes
In-Produc	t User Assistance28
Client C	Customized Content
Subproces	ssors
SAP Co	ncur Non-Affiliated Subprocessors
Supported	Browsers29
Support	ed Browsers and Changes to Support

Additional Release Notes and Other Technical Documentation	30
Online Help	30
SAP Concur Support Portal – Selected Users	30

# Legal Disclaimer

The information in this presentation is confidential and proprietary to SAP SE or an SAP affiliate company and may not be disclosed without the permission of SAP SE or the respective SAP affiliate company. This presentation is not subject to your license agreement or any other service or subscription agreement with SAP SE or its affiliated companies. SAP SE and its affiliated companies have no obligation to pursue any course of business outlined in this document or any related presentation, or to develop or release any functionality mentioned therein. This document, or any related presentation and SAP SE or an SAP affiliate company's strategy and possible future developments, products and or platforms directions and functionality are all subject to change and may be changed by SAP SE and its affiliated companies at any time for any reason without notice. The information in this document is not a commitment, promise or legal obligation to deliver any material, code or functionality. This document is provided without a warranty of any kind, either express or implied, including but not limited to, the implied warranties of merchantability, fitness for a particular purpose, or non-infringement. This document is for informational purposes and may not be incorporated into a contract. SAP SE and its affiliated companies assume no responsibility for errors or omissions in this document, except if such damages were caused by SAP SE or an SAP affiliate company's willful misconduct or gross negligence.

All forward-looking statements are subject to various risks and uncertainties that could cause actual results to differ materially from expectations. Readers are cautioned not to place undue reliance on these forward-looking statements, which speak only as of their dates, and they should not be relied upon in making purchasing decisions.

# **Release Notes**

This document contains shared release notes and planned changes. Shared release notes and planned changes document features and changes that apply to SAP Concur solutions site-wide or to multiple SAP Concur products and services. They include but are not limited to:

- Security-related features and changes such as annual security certificate renewals and changes in support for security ciphers and protocols.
- Site-wide UI features and changes such as changes to the home page, changes to the site header or footer, or the implementation of new site-wide UI themes.
- Sign-in process features and changes such as the addition or removal of signin features, URL changes, and domain name changes.
- Production and test environment features and changes.
- Global settings or administration page features and changes such as the addition of new site-wide settings or changes to the design of the administration pages.
- Changes to processes such as where and when release notes are published.

For New Features and Changes that apply to a single product and/or service see the release notes for that product or service. Links to the product and service-specific release notes can be found on the following pages:

- Professional Edition
- Standard Edition

## **File Transfer**

## **\*\*Ongoing\*\* New IP Addresses for DNS Endpoints**

Information First Published	Information Last Modified	Feature Target Release Date
February 23, 2024		February 17 and April 27, 2024
Any changes since the prev	ious monthly release are highlighted	in yellow in this release note.

### Applies to:

### All Products | All Editions

### Overview

On February 17, 2024, the DNS Endpoint IP addresses assigned to EU2 (mft-eu2.concursolutions.com) were changed to the following:

- 35.158.86.168
- 52.57.240.84
- 3.78.40.190

On April 27, 2024, the DNS Endpoint IP addresses assigned to US2 (mft-us2.concursolutions.com) will be changed to the following:

- 54.218.238.142
- 35.81.128.239
- 44.240.39.69

**NOTE:** Because IP addresses are subject to change, for clients who allow list incoming network traffic, SAP Concur recommends allow-listing the DNS endpoint rather than the associated IP addresses.

### BUSINESS PURPOSE / CLIENT BENEFIT

This change helps to improve the security of SAP Concur solutions.

### Admin Experience

This change is transparent to most clients.

Clients who allow-list IP addresses, must update their allow lists.

### Configuration / Feature Activation

This change occurs automatically.

If your company uses allow lists and you have allow-listed the previous IP addresses, you must update your allow list. SAP Concur recommends allow-listing the file

transfer DNS endpoint (mft-eu2.concursolutions.com or mftus2.concursolutions.com) rather than allow-listing the associated IP addresses.

## **Financial Integration**

# Manually Resync Large Amounts of Xero and QuickBooks Online Data

Information First Published	Information Last Modified	Feature Target Release Date
February 9, 2024		February 24, 2024
Any changes since the prev	ious monthly release are highlighted	in yellow in this release note.

### Applies to:

### Expense, Invoice | Standard Edition

### Overview

SAP Concur has added the ability to manually resync large amounts of Xero and QuickBooks Online financial data. This feature enables clients to clear and refresh large amounts of data through the **Accounting** page in SAP Concur solutions.

### BUSINESS PURPOSE / CLIENT BENEFIT

With this addition, clients will no longer have to create a support ticket to refresh large amounts of Xero or QuickBooks Online data.

### Admin Experience

The admin has access to the data sync feature on the **Accounting** page in SAP Concur solutions. They can choose to resync all or some of the following data objects:

- All objects
- Accounts
- Vendors
- Lists

Accounting 2 ERP	Data Sync	2
your ERP data has change	d and you don't see all of the changes in SAP Concur, you can start the data sync for one or all of the accounting of	data types listed below.
ast Sync Deta	ils	
st Sync Status: SUCCE	SS	
ist Full Sync Date:		
ast Sync Date: 2/7/24, 1	1:27:57 AM MST	
Start EDD Data Sume		
Start ERP Data Sync	would like to sync from the ERPly?	
Select which objects you Select All:		
Select which objects you		

### Configuration / Feature Activation

This feature is automatically available to all clients with Xero and to QuickBooks Online client with more than 5000 vendors or 5000 accounts.

## Home Page

### **\*\*Ongoing \*\* SAP Concur Homepage Changes**

Information First Published	Information Last Modified	Feature Target Release Date		
December 4, 2020	January 19, 2024	Q4 2021 – January/February 2024		
Any changes since the previous monthly release are highlighted in yellow in this release note.				

### **Applies to:**

### All Products | All Editions

### Overview

In Q4, 2021, SAP Concur began redirecting clients to a new homepage. The appearance of the new homepage is identical to the previous SAP Concur homepage. The new homepage has enhanced functionality when services become temporarily unavailable.

The roll out of the new homepage is phased:

**Phase 1:** In October of 2021, SAP Concur began redirecting Concur Expense, Concur Invoice, and Concur Request clients in the US Datacenter to the new homepage.

**Phase 2:** In December 2021, SAP Concur began redirecting Concur Expense, Concur Invoice, and Concur Request clients in the EU Datacenter to the new homepage.

**Phase 3:** In late January/early February 2024, SAP Concur will begin redirecting the remaining clients in the US and EU datacenters to the new homepage. The remaining clients include those with Concur Travel standalone or Concur Travel with Expense, Invoice, and/or Request.

### BUSINESS PURPOSE / CLIENT BENEFIT

This change ensures that the SAP Concur homepage is available even when some services are unavailable and improves the consistency of the sign in experience.

### What the User Sees

With the old homepage, when a user signs into their SAP Concur products, they see their homepage.

**NOTE:** The appearance of the homepage varies depending on which products and services are enabled for the client and the permissions assigned to the user.

### Example Home Page

SAP Concur 🖸 Home 👻			(?) CS
SAP Concur C	+ 02 New Authorization Requests	00 00 01 Invoices Available Open Expenses Reports	
My Tasks			
00 Required Approvals →	00 Available Expenses →	01 Open Reports	→
Great! You currently have no approvals.	You currently have no available expenses.	Travel Expense	
	cur 🖸		

If some products or services are unavailable while other products and services are up and running, a modified version of the user's homepage similar to the following appears:

able to use some services. The tiles below show green if the servic You may try using a service by clicking	e appears to be working, and red if the servic	s that show red may not function as expected.	le we work to fix the outage, you still may be
MY APPLICATIONS	Requests	Travel	Expense
Invoice	App Center		

After a client is migrated to the new homepage, if one or more services are unavailable, when a user signs in to their SAP Concur products, they will see the usual homepage, but if the user navigates to a page for a service that is unavailable, they will see a page similar to the following:



After migration to the new homepage, if all services are available, this change is transparent to the user and they see a homepage that is identical to the premigration homepage.

### Configuration / Feature Activation

This change occurs automatically; there are no configuration or activation steps.

## Import/Extract

## Add Test User Account Through Employee Import Record 305

Information First Published	Information Last Modified	Feature Target Release Date
February 23, 2024		Late February / Early March
Any changes since the prev	vious monthly release are highlighted	in yellow in this release note.

### Applies to:

### Expense, Invoice, Request | Professional Edition

### Overview

In late February/early March, SAP Concur plans to add an **Is Test User** field to Employee Import record type 305.

For information about Employee Import record type 305, refer to <u>Shared:</u> <u>Employee Import Specification</u>.

The **Is Test User** field enables admins to create test user accounts through the Employee Import feature.

For more information about test user accounts, refer to the <u>Shared: Test User</u> <u>Setup Guide</u>.

**NOTE:** A test user can only be configured when the user account is created.

### BUSINESS PURPOSE / CLIENT BENEFIT

This change enables admins to create test users through the Employee Import feature.

Previously, test users could be created manually by selecting the **Is a Test User** option during user account creation and via the User Provisioning Service (UPS) API.

For information about manually creating a test user, refer to the <u>Shared: Test</u> <u>User Setup Guide</u>. For information about the UPS API, refer to <u>User</u> <u>Provisioning Service</u> on the SAP Concur developer portal.

### Admin Experience

When formatting the employee import file, position number 99 (Is Test User) of the 305 record type can be set to **Y**. When set to **Y** the relevant user account is set to **Is Test User**.

The **Is Test User** field has the following characteristics:

• If the field is set to **Y**, the new user account is a test user account.

- If the field is set to **N**, the new user account is not a test user.
- If the field is left blank, the new user account is not a test user.
- The **Is Test User** field can only be set to **Y** when the user account is created.
  - An existing user account cannot be converted to a test user account.
  - A test user account cannot be converted to a user account.

After the account is imported, the **Is a Test User** field on the user account page in SAP Concur is checked (enabled).

Expense and Invoice				Preferences 💁 Expense	Deleg			
Employee Administration Countr	y/Region	Select one	~	Region	~	State/Province Select one		~
Reimbursement Currency		☑ Is a Test User?		Expense Audit Required		Reimbursement Method		
Select one	~	6		Audit required conditionally	~	Select one	~	1
Default Language								
English (United States)	~							

### Configuration / Feature Activation

This change occurs automatically.

## **Profile Settings / Security**

### **\*\*Ongoing\*\*** Temporary Security Changes to User Profile

Information First Published	Information Last Modified	Feature Target Release Date		
July 6, 2023	December 8, 2023	June 28, 2023		
Any changes since the previous monthly release are highlighted in yellow in this release note.				

### Applies to:

### Travel, Expense, Invoice, Request | Professional & Standard

### Overview

The evolving cybersecurity landscape requires that SAP Concur temporarily adopt the following security measures when editing the following profile options for an end-user:

### End User Experience

### Email 1

• If an end user changes an email address in the **Email Addresses** section of the **My Profile - Personal Information** page, a confirmation email is sent to both the old and updated email addresses. For example, if a user changes the email address associated with **Email 1**, a confirmation email is sent to both

the previous (changed) and new **Email 1** addresses. And if the **Email 2** email address is changed, a confirmation email is sent to both the old and new **Email 2** email addresses.

• Existing profile settings that prevent the email change notification from being sent are ignored and the emails are sent to the end-user as stated in the previous bullet.

### Last Name

- End users who sign in via SSO: End users who sign in to SAP Concur Solutions via SSO can update the Last Name field on the My Profile -Personal Information page.
- End users who sign in using a username and password: The system prevents users who sign in using a username and password from updating the Last Name field on the My Profile Personal Information page. An administrator can change the information in the Last Name field through the User Administration page.

### Administrator Experience

- Administrators can still change the **Last Name** field of a user's profile through the **User Administration** page.
- Administrators can also continue to update the **Last Name** field of a user's profile through the Concur API, import file, and feed options.

### BUSINESS PURPOSE / CLIENT BENEFIT

These changes help to ensure the integrity of SAP Concur client data.

### Accounts Disabled by SAP Concur

During routine monitoring activities, SAP Concur may notice abnormal changes to user profiles including name, primary email address, secondary email address, and potentially fraudulent travel bookings. The accounts within your environment that may be linked to fraudulent activity may be disabled. To reenable these accounts, please work directly with your account administrator, or SAP Concur Support. We encourage all clients to adhere to strong password security measures and configurations. For further information, please visit the Password Security article on the SAP Help Portal <u>Password Security | SAP Help Portal</u>.

### Configuration / Feature Activation

This security change is enforced by default for all applicable products. No change to this behavior is available to the client at this time and the client will be notified of any changes they may need to make in a future release.

**IMPORTANT:** These changes are temporary and will be reversed in the future: clients will be informed of these changes in a subsequent release.

## **SAP Concur**

## New SAP Concur Brand Logo

Information First Published	Information Last Modified	Feature Target Release Date
January 12, 2024	February 09, 2024	February 16, 2024
Any changes since the prev	ious monthly release are highlighted	in yellow in this release note.

### Applies to:

### All Products | All Editions

### Overview

On February 16, 2024, SAP plans to update the SAP Concur brand logo. The new logo appears in all UI themes including the legacy Concur Gateway theme and all SAP Fiori with Horizon themes for SAP Concur.

### BUSINESS PURPOSE / CLIENT BENEFIT

With this update, the SAP Concur logo better aligns with SAP branding.

### User Experience

The updated logo appears in the SAP Concur UI.

**NOTE:** The SAP Concur logo differs slightly depending on the part of the UI you are viewing and the configured visual theme. For example, the background color will change if you switch from Fiori for Horizon Morning to Fiori for Horizon Evening.

### Current Logo Example



Updated Logo Example



### Configuration / Feature Activation

This change occurs automatically.

**NOTE:** SAP Concur plans to make this change on February 16, 2024, however, it might take a few days for the change to be deployed to all data centers.

## **SAP Concur Integrations**

# Funds and Grants Integration with Concur Solutions Now Supports SAP S/4HANA Cloud Public Edition

Information First Published	Information Last Modified	Feature Target Release Date
February 23, 2024		February 2, 2024
Any changes since the prev	ious monthly release are highlighted	in yellow in this release note.

### Applies to:

### Expense, Request | Professional Edition

### Overview

With the October 2023 release, the Funds and Grants Integration with Concur Solutions SAP was released for certain SAP S/4HANA editions and versions. With the February 2024 release, the Funds and Grants Integration with Concur Solutions is now also available for SAP S/4HANA Cloud Public Edition.

The Funds and Grants Integration with Concur Solutions enables automatic funds check and funds reservation against funds, grants, and budgets maintained within SAP.

### BUSINESS PURPOSE / CLIENT BENEFIT

This change expands the SAP S/4HANA editions supported by the Funds and Grants Integration with Concur Solutions.

### Prerequisites

The following prerequisites are required to use the Funds and Grants Integration with Concur Solutions:

- Financial integration with SAP Integration with Concur Solutions (ICS)
- Concur Expense Professional/Premium Edition
- (Optional) Concur Request Professional/Premium Edition (if your organization wants to use pre-spend reservations of funds)
- SAP S/4HANA 2023 with Public Sector Management, SAP S/4HANA Cloud Private Edition 2023 with Public Sector Management, or SAP S/4HANA Cloud Public Edition

**NOTE:** The SAP Funds and Grants integration with Concur Solutions cannot be used concurrently with Concur Budget.

### Configuration / Feature Activation

Refer to your SAP S/4HANA documentation for information about the SAP S/4HANA editions and versions.

For more information about the SAP Funds and Grants integration with Concur Solutions, refer to the Shared: Funds and Grants Integration with Concur Solutions Setup Guide for Professional Edition.

## **SAP Concur User Assistance**

# **\*\*Ongoing\*\*** Links From the SAP Concur Solutions UI to Product Documentation Being Removed

Information First Published	Information Last Modified	Feature Target Release Date		
May 12, 2023	January 12, 2024	Ongoing in 2023-2024		
Any changes since the previous monthly release are highlighted in yellow in this release note.				

### Applies to:

### All Products | All Editions

### Overview

Some pages in the SAP Concur solutions UI include links to product documentation or other content. In June 2023, SAP Concur began removing these links. Work to remove the links will continue in 2024.

The SAP Help Portal is the central source for all product documentation, release notes, and other content. SAP Concur clients can use the <u>SAP Concur</u> page on the SAP Help Portal to find the complete library of SAP Concur solutions documentation.

### BUSINESS PURPOSE / CLIENT BENEFIT

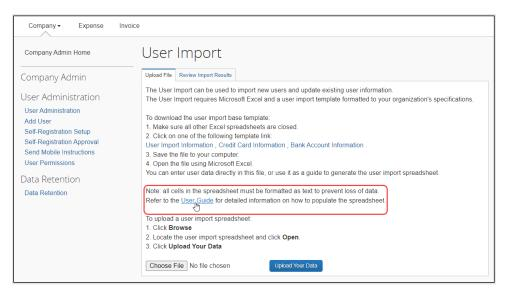
Because the links to product documentation from the SAP Concur solutions UI point to English-only content, the experience is not optimal for users that view the UI in languages other than English. In addition, direct links to a single document prevent the user from viewing and navigating the entire content library.

To align with SAP best practices, in June 2023, SAP Concur began removing direct links from the SAP Concur solutions UI that point to product documentation on concurtraining.com. This process will continue in 2024.

### Admin and End-User Experience

SAP Concur solutions UI pages with links to product documentation will be updated to remove the links.

### Example



### Configuration / Feature Activation

This change is being made in phases, starting in 2023 and continuing in 2024.

## **SAP Fiori Themes**

### **\*\*Ongoing\*\* SAP Fiori Horizon Themes for Concur Mobile and Web**

Information First Published	Information Last Modified	Feature Target Release Date				
February 10, 2023	January 19, 2024	Phased release: May 2023 through April 10, 2024				
Any changes since the previous monthly release are highlighted in yellow in this release note.						

### **Applies to:**

### **All Products | All Editions**

### Overview

SAP Concur has adopted the SAP Fiori with Horizon visual design theme family as the default appearance for SAP Concur solutions.

Implementation of the SAP Fiori with Horizon visual design theme impacts the look and feel of SAP Concur solutions by updating fonts, font sizes, icons, colors, and shapes. In addition, in both the SAP Concur mobile and web UI, navigation from the home page is slightly modified.

Introduction of the new design themes has been phased beginning on May 20, 2023. SAP Concur plans to fully implement the new themes, decommissioning the current, legacy (Gateway) theme, on April 10, 2024.

**NOTE:** The legacy (Gateway) theme is not available to new clients. New clients automatically default to the Fiori for Horizon Morning Horizon theme.

### BUSINESS PURPOSE / CLIENT BENEFIT

These changes improve the overall user experience, better support accessibility features, and help provide a consistent user experience across all SAP products.

#### Admin Experience

#### MOBILE

SAP Concur has implemented SAP Fiori with Horizon in the Mobile app.

#### WEB UI

SAP Concur began implementing SAP Fiori with Horizon themes in phases beginning in May 2023:

**Phase 1 – May 20, 2023, and June 22, 2023**: On May 20, 2023, SAP Concur implemented **Theme Settings** for SAP Concur Professional edition clients and for most Standard edition clients. On June 22, 2023, **Theme Settings** were enabled for the remaining Standard edition clients.

During phase 1, admins with the required permissions accessed **Theme Settings** to choose between the following options:

- Legacy Concur UI: End users only see the legacy Concur Gateway theme.
- Legacy Concur UI and Fiori Horizon: End users see the legacy Concur Gateway theme by default. On the **Profile Settings > System Settings** page, they can choose between the Concur Gateway theme, Morning Horizon, Evening Horizon, and high contrast themes.
- Fiori Horizon: End users see Morning Horizon by default. On the Profile Settings > System Settings page they can choose between the Morning Horizon, Evening Horizon, and high contrast themes.

-The	eme Settings
$\bigcirc$	Legacy Concur UI
	Users only see Concur Gateway theme
0	Legacy Concur UI and Fiori with Horizon
	Users can choose between Concur Gateway, Morning Horizon, Evening Horizon and high contrast themes
	Default theme: Concur Gateway
0	Fiori with Horizon
	Users can choose between Morning Horizon, Evening Horizon and high contrast themes
	Default theme: Morning Horizon
_	
s	ave

**Phase 2 – Beginning October 2, 2023:** On October 2, 2023, SAP Concur began setting Morning Horizon as the default SAP Concur UI theme for most clients.

**NOTE:** Clients in the China Datacenter entered Phase 2 on January 8, 2024. As of January 8, 2024, these clients will proceed to Phase 3 on April 10, 2024, as documented in the sections that follow.

New clients automatically default to the Morning Horizon theme. Existing SAP Concur client admins have access to **Theme Settings** and can revert to the legacy Concur Gateway theme.

**NOTE:** Admins for preexisting Concur entities can choose either the legacy Concur Gateway theme or SAP Horizon for Fiori themes. A hybrid option that enables both sets of themes is not available.

**Phase 3 – April 10, 2024:** SAP Concur plans to decommission the legacy Concur Gateway theme. When it is decommissioned, Morning Horizon will become the default theme and end users will be able to choose between Morning Horizon, Evening Horizon, and high contrast themes. The Gateway theme and **Theme Settings** will no longer be available. Users who have not yet enabled Horizon for Fiori themes will automatically be switch to Morning Horizon.

**NOTE: Clients with SAP Fiori Quartz themes**: On October 2, 2023, SAP Concur will decommission the SAP Fiori 3 Quartz themes and clients with SAP Fiori 3 Quartz themes will automatically default to the SAP Fiori with Horizon visual themes.

### Implementation Schedule for Clients with Concur Budget

Currently, some screens in Budget are not fully compatible with Horizon for Fiori themes.

**NOTE:** This does not impact SAP Concur mobile app. Budget clients already have access to the new theme on the mobile app.

To address this issue, clients with Budget will be migrated to the new themes on the following schedule:

**Phase 1 – October 2023:** During phase 1, Budget clients can opt in to the Horizon for Fiori themes. The opt-in phase will last approximately 90 days.

**Phase 2 – January 8, 2024:** on January 8, 2024, Morning Horizon will become the default SAP Concur UI theme for clients with Budget. The process of updating all existing SAP Concur clients to the new default setting might take some time.

**NOTE:** New clients with Budget will automatically default to the Morning Horizon theme. The legacy (Gateway) theme is not available to new clients.

When Morning Horizon becomes the default UI theme for clients with Budget in January, existing SAP Concur client admins will have access to **Theme Settings** and will be able to revert to the legacy Concur Gateway theme.

**NOTE:** As of January 8, when Morning Horizon becomes the default UI theme for clients with Budget, there will no longer be a hybrid option in **Theme Settings**. Client must configure either the legacy (Gateway) theme or the default Horizon for Fiori themes.

**Phase 3 – April 10, 2024:** On April 10, 2024, SAP Concur plans to decommission the legacy Concur Gateway theme for all clients, including clients with Budget. When it is decommissioned, Morning Horizon will become the default theme and end users will be able to choose between Morning Horizon, Evening Horizon, and high contrast themes.

### TMC Experience

The **Theme Settings** page is available in Global View.

### End User Experience

With the SAP Fiori with Horizon visual design themes, the overall look of SAP Concur solutions is updated with new fonts, icons, colors, and shape design.

### LEGACY PAGE DESIGN EXAMPLE

SAP Concur 🖸	Requests	Travel	Expense	Invoice	Approvals	Reporting +	App Center		Administr	ration •   Help • Profile • 💄
SAP Concu	r 🖸				+ New	<b>00</b> Required Approvals	03 Authorization Requests	00 Invoices	<b>00</b> Available Expenses	Open Reports

### SAP FIORI WITH HORIZON DESIGN EXAMPLE

Concur 🖸 Home 🗸						0
SAP Concur 🖸	+	00	03	00	00	01
	New	Required Approvals	Authorization Requests	Invoices	Available Expenses	Open Reports

Navigation from the SAP Concur home page is also slightly modified so that it is simpler and more consistent with other SAP products.

### LEGACY HOME PAGE NAVIGATION

With the legacy theme, navigation from the home page relies on product tabs and the **Administration** menu.

SAP Concur 🖸	Requests	Travel	Expense	Invoice	Approvals	Reporting • /	App Center		Administ	ration +   Help + Profile + 😞
SAP Concur	C				+ New	<b>00</b> Required Approvals	03 Authorization Requests	00 Invoices	<b>00</b> Available Expenses	01 Open Reports

### SAP FIORI WITH HORIZON HOME PAGE NAVIGATION

With the SAP Fiori with Horizon visual design theme, navigation from the Concur home page to Concur product and administration pages is consolidated in the **Home** menu.

SAP Concur C	Home 👻	
SAP C		S ADMINISTRATION
My Task	Requests Expense Invoice App Center	žx
You currently	·	da.

### Configuration / Feature Activation

SAP Concur is implementing these changes through a phased approach that began in May 2023 and is targeted to be completed in April 2024.

## Sign-In Page

### **Hide/Show Password Icon**

Information First Published	Information Last Modified	Feature Target Release Date
January 12, 2024	February 23, 2024	February 19, 2024
Any changes since the prev	ious monthly release are highlighted	in yellow in this release note.

### **Applies to:**

All Products | All Editions

### Overview

On February 19, 2024, SAP Concur added an icon to the SAP Concur Sign-In page. The new icon enables users to hide or show their password during sign in.

### BUSINESS PURPOSE / CLIENT BENEFIT

This change enables users to view the password they are entering to ensure it is correct or to hide the password to ensure it cannot be seen by others.

### End-User Experience

An eye icon is available to the right of the password field. Clicking the icon hides (displays as asterisks) or shows the password.

### Examples

< Sign In	< Sign In
The second se	
Password	Password
	userpassword
Sign In	Sign In
Forgot password	Forgot password
Need help signing in	Need help signing in
Learn about SAP Concur for your business	Learn about SAP Concur for your business

### Configuration / Feature Activation

This change occurred automatically.

## **User Administration**

# Preferred Name Field to be Added to User Admin Pages and Imports

Information First Published	Information Last Modified	Feature Target Release Date				
February 9, 2024	February 23, 2024	February 28, 2024				
Any changes since the previous monthly release are highlighted in yellow in this release note.						

### Applies to:

### All Products | All Editions

### Overview

On February 28, 2024, SAP Concur plans to add a **Preferred Name** field to the user account management pages in SAP Concur Standard edition and to the user import/export spreadsheets in both Standard and Professional editions.

**NOTE:** The **Preferred Name** field is already available on the user administration pages in SAP Concur Professional Edition.

### BUSINESS PURPOSE / CLIENT BENEFIT

The preferred name field enables an admin to specify the name by which a user prefers to be referred when their preferred name differs from their given name.

### Admin Experience

The preferred name field is available on the **Add User** and **Edit User** pages in Standard edition. The **Preferred Name** column replaces the **Nickname** column in the user import spreadsheet in both Standard and Professional edition.

NOTE: If an admin imports users with an older version of the spreadsheet that has the Nickname column, entries in the Nickname column will be added to the Preferred Name field.

### Configuration / Feature Activation

This change occurs automatically.

## **Planned Changes**

The following features and changes are targeted for future releases. SAP Concur solutions reserves the right to postpone implementation of – or completely remove – any enhancement/change mentioned here.

## Authentication

### **\*\*Planned Changes\*\* HMAC Authentication to be Decommissioned**

Information First Published	Information Last Modified	Feature Target Release Date				
December 1, 2023		Q3 2024				
Any changes since the previous monthly release are highlighted in yellow in this release note.						

### Applies to:

### All Products | All Editions

### Overview

SAP Concur support for Hash-Based Message Authentication Code (HMAC) was deprecated in July 2021. In Q3 of 2024 the HMAC service will be decommissioned and authentication to SAP Concur solutions through HMAC will no longer work.

SAP Concur provides a Single Sign-On self-service option that enables client admins to setup their SAML v2 connections without involving an SAP Concur support representative. SAML v2 supports the use of multiple identity providers.

For more information about the Single Sign-On self-service option, refer to the <u>Shared: Single Sign-On Overview</u> and the <u>Shared: Single Sign-On Setup</u> <u>Guide</u>.

### ACTION REQUIRED

If you are already using SSO or another supported authentication method other than HMAC, you do not need to take any action.

If you are using only HMAC to access SAP Concur solutions, to avoid disruption of service, you must update your authentication method before HMAC is decommissioned in Q3 of 2024.

If users attempt to authenticate to SAP Concur solutions through HMAC after the HMAC service is decommissioned in Q3 of 2024, they will be denied access.

### BUSINESS PURPOSE / CLIENT BENEFIT

This change provides better security and improved support for users logging in to SAP Concur products and services.

### Configuration / Feature Activation

This change will occur automatically.

More information about this change will be provided in future release notes.

### \*\*Planned Changes\*\* Sign In To SAP Concur Without a Password

Information First Published	Information Last Modified	Feature Target Release Date				
February 9, 2024		Q2 2024				
Any changes since the previous monthly release are highlighted in yellow in this release note.						

### **Applies to:**

### All Products | All Editions

### Overview

In Q2 2024, SAP Concur plans to enable users who sign in to SAP Concur solutions with a username and password to sign in without a password. When the feature is enabled, a user who does not want to enter a password during sign in will have the option to send a one-time link to the email address associated with their SAP Concur personal profile.

### BUSINESS PURPOSE / CLIENT BENEFIT

For users who do not want to enter a password during sign in, this feature enables the user to sign in quickly and efficiently through a one-time link.

### End-User Experience

During the sign-in process, users will have the option to send a sign-in link to the **Email 1** and/or **Email 2** email address configured in the **Email Addresses** section of the **My Profile – Personal Information** page in SAP Concur solutions.

Users who do not have access to the **Email Addresses** section of the **My Profile** – **Personal Information** page—for example, invoice-only users—must have a valid email address associated with their user account. The email address associated with their account can be confirmed by their company's Concur user administrator.

### Configuration / Feature Activation

This change will occur automatically.

## **File Transfer**

# **\*\*Planned Changes\*\* Cipher Security Policy Change for Clients and Vendors**

Information First Published	Information Last Modified	Feature Target Release Date
February 9, 2024		April 16, 2024
Any changes since the prev	ious monthly release are highlighted	in yellow in this release note.

### **Applies to:**

### All Products | All Editions

### Overview

This release note is intended for technical staff responsible for file transmissions with SAP Concur solutions. For our clients and vendors participating in data exchange through SFTP, SAP Concur plans to make changes that provide greater security for those file transfers.

On April 16, 2024, SAP Concur plans to update its file transfer security policy from TransferSecurityPolicy-2020-06 to TransferSecurityPolicy-2022-03.

This release note pertains to the following file transfer DNS endpoints:

- EU2 AWS Transfer Site: mft-eu2.concursolutions.com
- US2 AWS Transfer Site: mft-us2.concursolutions.com
- **IMPORTANT:** If you are using client software that does not support TransferSecurityPolicy-2022-03, you must move to supported SFTP client software before April 16, 2024.
- For more information about transfer security policies, including a list of supported cryptographic algorithms, refer to <u>Security polices for AWS</u> <u>Transfer Family</u> and <u>Cryptographic Algorithms</u> on the AWS documentation web site.

### BUSINESS PURPOSE / CLIENT BENEFIT

This change provides greater security for file transfers.

### Configuration / Feature Activation

This change occurs automatically.

For more information about SAP Concur file transfers, refer to <u>Shared: AWS</u> <u>File Transfer for Clients and Vendors</u>.

## Import/Extract

## **\*\*Planned Changes\*\* User Data Extract Feature**

Information First Published	Information Last Modified	Feature Target Release Date
January 19, 2024		Future Release
Any changes since the previous monthly release are highlighted in yellow in this release note.		

### Applies to:

### Travel w/Expense, Expense, Invoice, Request | Professional & Standard

### Overview

In a future release, SAP Concur plans to implement a feature that enables a company administrator with either the Import/Extract Administrator or Import/Extract Monitor role to extract user data. The user data extract feature will be available from the **User Data Extracts** tab on the **Import/Extract Monitor** and **Import/Extract Administrator** pages.

**NOTE:** With the January 2024 release, in preparation for the release of the user data extract feature, the **User Data Extracts** tab was added to the **Import/Extract Monitor** and **Import/Extract Administrator** pages and is visible to administrators with permission to view those pages. This tab is not currently functional.

### BUSINESS PURPOSE / CLIENT BENEFIT

When it becomes available, the user data extract feature will enable client administrators to request and download user data without requiring that they contact SAP Concur support for assistance.

### Configuration / Feature Activation

This change will occur automatically; The new tab and future feature are only visible to client administrators with the required roles.

More information about this feature will be added in future release notes.

## SAP Concur

### **\*\*Planned Changes\*\* New SAP Concur Outbound IP Addresses to be Added**

Information First Published	Information Last Modified	Feature Target Release Date
February 9, 2024		Mid-May 2024
Any changes since the previous monthly release are highlighted in yellow in this release note.		

### **Applies to:**

### All Products | All Editions

### Overview

In mid-May 2024, SAP Concur plans to increase the outbound IP addresses used to transfer data from SAP Concur to clients.

Most clients will not need to take any action when this change is made. However, clients who use IP address allow lists to restrict inbound traffic from SAP Concur solutions, will need to add the new IP addresses to their allow lists.

### BUSINESS PURPOSE / CLIENT BENEFIT

These changes help to ensure the stability, reliability, and availability of SAP Concur solutions.

### Configuration / Feature Activation

This change will occur automatically. Most clients do not need to take an action. Clients who use allow lists must add the new IP Addresses to their allow lists.

More information about this change, including information about how to get the new IP addresses, will be included in future release notes.

## SAP Concur User Assistance

### **\*\*Planned Changes\*\* SAP Concur Product Documentation Moving** to the SAP Help Portal

Information First Published	Information Last Modified	Feature Target Release Date
June 9, 2023	September 15, 2023	Q3 2024
Any changes since the previous monthly release are highlighted in yellow in this release note.		

### Applies to:

### All Product | All Editions

### Overview

Currently, most SAP Concur product documentation is published to concurtraining.com. SAP Concur User Assistance is targeting the third quarter of 2024 to publish all product documentation (such as setup and user guides) to the <u>SAP Help Portal</u>.

- **NOTE:** Some SAP Concur product documentation, such as the monthly admin summaries and end user help topics, is already published to the <u>SAP Help</u> <u>Portal</u>. The <u>SAP Help Portal</u> also provides links to the product documentation published to concurtraining.com so clients are encouraged to bookmark and start using the SAP Help Portal now to access product documentation.
- **IMPORTANT**: In 2024, after the product documentation is moved to the <u>SAP</u> <u>Help Portal</u>, links and bookmarks that point to the **tech\_pubs** folder on concurtraining.com will stop working. Please update your links and bookmarks to the <u>SAP Help Portal</u> (https://help.sap.com/docs/SAP\_CONCUR).

### BUSINESS PURPOSE / CLIENT BENEFIT

The <u>SAP Help Portal</u> has improved search capabilities and there is a mechanism for clients to provide feedback. This change also aligns with SAP best practices for the publication of product documentation and prepares the content for future user assistance innovations.

### Admin Experience

The SAP Concur solutions setup guides, user guides, and fact sheets will continue to be available from the concurtraining.com landing pages until the product documentation is moved to the <u>SAP Help Portal</u>.

Admins can find links to the full SAP Concur product documentation library from the <u>SAP Help Portal</u>.

Please be aware that during this transition there will be procedures and images that do not precisely match your implementation. For example, when SAP Fiori UI themes

are implemented, home page navigation is consolidated under the SAP Concur **Home** menu.

For more information, refer to the <u>SAP Fiori with Horizon Visual Theme for</u> <u>SAP Concur Solutions</u> FAQ.

### ACTION ITEM

Ensure that you update any custom configuration that you may have that references the **tech\_pubs** folder on concurtraining.com

(https://www.concurtraining.com/customers/tech\_pubs/\*) to point to the <u>SAP Help</u> <u>Portal (https://help.sap.com/docs/SAP\_CONCUR</u>) instead. Custom configuration that may be impacted by this change can come from several sources such as Training Admin, Company Info, and the new travel experience Configurable Message Boards.

### End-User Experience

End users who access help topics from within SAP Concur solutions will not experience any changes because those help topics are already available from the <u>SAP Help Portal</u> through links provided in the products.

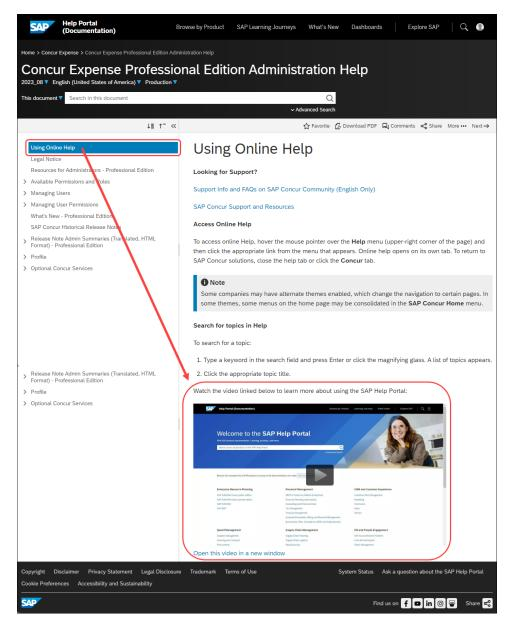
### DOWNLOADING PDFs

Content available from the SAP Help Portal can be selected and downloaded as a custom PDF file. From the SAP Help Portal, click **Download PDF** > **Create Custom PDF**, select the desired topics from the left navigation pane, and click **Create PDF**.



For a video that includes these clicks, refer to the **Using Online Help** topic available from the SAP Help Portal.

### Example



### Configuration / Feature Activation

The location change will happen automatically; there are no configuration or activation steps.

The exact date that the product documentation will be available from the <u>SAP Help</u> <u>Portal</u> will be provided in future release notes.

## Accessibility

## **Accessibility Enhancements**

SAP implements changes to better meet current Web Content Accessibility Guidelines (WCAG). Information about accessibility-related changes made to SAP Concur solutions is published on a quarterly basis. You can review the quarterly updates on the <u>Accessibility Updates</u> page.

## **Gender Diversity**

### **Gender Diversity Planned Features and Changes**

SAP Concur is committed to supporting gender diversity. Over time we plan to implement product changes to help ensure that SAP Concur solutions support gender non-binary users. These changes will include but are not limited to support for preferred names, non-binary gender options in travel preferences, and non-binary titles.

These planned changes reflect <u>SAP's commitment to supporting gender diversity</u> and enable gender non-binary users to enter consistent information when making travel arrangements and entering personal information into SAP Concur solutions.

Timelines and details about these ongoing changes will be provided in the <u>SAP</u> <u>Concur release notes</u>.

## **In-Product User Assistance**

### **Client Customized Content**

If your company creates customized content for SAP Concur solutions through a user assistance tool such as SAP Enable Now or Concur User Assistant by WalkMe, the changes described in these release notes might affect your customized content. SAP Concur recommends reviewing the monthly release notes for all of your SAP Concur solutions as well as the Shared Changes Release Notes to confirm whether any of the planned or released changes might impact your internal, customized content.

If any changes in a release impact your content, work with your internal teams to update your content accordingly.

## Subprocessors

### SAP Concur Non-Affiliated Subprocessors

The list of non-affiliated subprocessors is available from the SAP Sub-processors / Data Transfer Factsheets page.

### • To access the SAP Concur Sub-processors List:

- Click the following link to navigate to the SAP Sub-processors / Data Transfer Factsheets page: SAP Sub-processors / Data Transfer Factsheets
- 2. Sign in to the SAP Support Portal using your Support User ID (S-user) and password.

**NOTE:** SAP customers must sign in to the SAP Support Portal using their Support User ID (S-user) and password. For information about S-User IDs, <u>Your New Support User ID (S-user)</u> and to the <u>Learn All About S-</u> <u>User IDs</u> blog post.

- 3. On the *SAP Sub-processors / Data Transfer Factsheets* page, type "Concur" in the **Search** field.
- 4. In the **Title** column, click **SAP Concur Sub-processors List**.

If you have questions or comments, please reach out to: <u>Privacy-Request@Concur.com</u>

## **Supported Browsers**

### Supported Browsers and Changes to Support

When changes to browser support are planned, information about those changes will also appear in the <u>Shared Planned Changes</u> release notes.

For information about supported browsers and planned changes to supported browsers, refer to the <u>Concur Travel & Expense Supported Configurations</u> guide.

## Additional Release Notes and Other Technical Documentation

## **Online Help**

You can access release notes, setup guides, user guides, admin summaries, supported configurations, and other resources via the in-product Help menu or directly on the SAP Help Portal.

To access the full set of documentation for your product, use the links in the SAP Concur **Help** menu, or visit the <u>SAP Concur solutions page</u>.

SAP	Help Portal (Documentation)		$\equiv$
	CONCUT English (United States of America) 🔻	ing.	
This product 🔻	Search in all documents related to this product	Q ✓ Advanced Search	
			🛧 Favorite 🛭 📽 Share

## **SAP Concur Support Portal – Selected Users**

Access release notes, webinars, and other technical documentation on the SAP Concur support portal.

If you have the required permissions, **Contact Support** is available on the SAP Concur **Help** menu and in the SAP Concur page footer.



Click **Contact Support** to access the SAP Concur support portal, then click **Resources**.

- Click **Release/Tech Info** for release notes, technical documents, etc.
- Click **Webinars** for recorded and live webinars.

# © 2024 SAP SE or an SAP affiliate company. All rights reserved.

No part of this publication may be reproduced or transmitted in any form or for any purpose without the express permission of SAP SE or an SAP affiliate company.

SAP and other SAP products and services mentioned herein as well as their respective logos are trademarks or registered trademarks of SAP SE (or an SAP affiliate company) in Germany and other countries. Please see <a href="http://global12.sap.com/corporate-en/legal/copyright/index.epx">http://global12.sap.com/corporate-en/legal/copyright/index.epx</a> for additional trademark information and notices.

Some software products marketed by SAP SE and its distributors contain proprietary software components of other software vendors.

National product specifications may vary.

These materials are provided by SAP SE or an SAP affiliate company for informational purposes only, without representation or warranty of any kind, and SAP SE or its affiliated companies shall not be liable for errors or omissions with respect to the materials. The only warranties for SAP SE or SAP affiliate company products and services are those that are set forth in the express warranty statements accompanying such products and services, if any. Nothing herein should be construed as constituting an additional warranty.

In particular, SAP SE or its affiliated companies have no obligation to pursue any course of business outlined in this document or any related presentation, or to develop or release any functionality mentioned therein. This document, or any related presentation, and SAP SE's or its affiliated companies' strategy and possible future developments, products, and/or platform directions and functionality are all subject to change and may be changed by SAP SE or its affiliated companies at any time for any reason without notice. The information in this document is not a commitment, promise, or legal obligation to deliver any material, code, or functionality. All forward-looking statements are subject to various risks and uncertainties that could cause actual results to differ materially from expectations. Readers are cautioned not to place undue reliance on these forward-looking statements, which speak only as of their dates, and they should not be relied upon in making purchasing decisions.

SAP Concur Release Notes		
Shared Ch	nanges	
Includes cross-product and Professional Edition, Standard Edition	-	
Month	Audience	
Release Date: March 23, 2024 Initial Post: Friday, March 22, 2024	Client FINAL	

## Contents

Release Notes 1
Data Retention2
**Ongoing** Pause and Resume Data Retention Site-Wide
File Transfer3
**Ongoing** New IP Addresses for DNS Endpoints
Financial Integration4
Drop-down List in Employee ID Field4 Travel w/Spend, Expense, Invoice   Standard Edition
Manually Synchronize List Items Between SAP Concur and Sage Intacct5 Expense, Invoice   Standard Edition
Help Menu6
Contact Support Link in Help Menu
Home Page7
**Ongoing ** SAP Concur Homepage Changes7 All Products   All Editions
Import/Extract9
Add Test User Account Through Employee Import Record 3059 Expense, Invoice, Request   Professional Edition
User Data Extract Feature
Profile Settings / Security12
**Ongoing** Temporary Security Changes to User Profile
SAP Concur User Assistance14
**Ongoing** Links From the SAP Concur Solutions UI to Product Documentation Removed

SAP Fiori Themes15
**Ongoing** SAP Fiori Horizon Themes for Concur Mobile and Web15 All Products   All Editions
Planned Changes 20
Authentication
**Planned Changes** HMAC Authentication to be Decommissioned20 All Products   All Editions
**Planned Changes** Legacy Authentication Retirement21 All Products   All Editions
**Planned Changes** Sign In To SAP Concur Without a Password
**Planned Changes** Two-Factor Authentication Enhancements
Data Retention23
**Planned Changes** New Year-End Time Basis Option23 All Products   All Editions
File Transfer
**Planned Changes** Cipher Security Policy Change for Clients and Vendors25 All Products   All Editions
SAP Concur
**Planned Changes** New SAP Concur Outbound IP Addresses to be Added26 All Products   All Editions
SAP Concur User Assistance27
**Planned Changes** SAP Concur Product Documentation Moving to the SAP Help Portal
All Products   All Editions
Client Notifications
Accessibility
Accessibility Enhancements
Gender Diversity
Gender Diversity Planned Features and Changes
In-Product User Assistance30
Client Customized Content
Subprocessors
SAP Concur Non-Affiliated Subprocessors
Supported Browsers
Supported Browsers and Changes to Support

Additional Release Notes and Other Technical Documentation	32
Online Help	32
SAP Concur Support Portal – Selected Users	32

## Legal Disclaimer

The information in this presentation is confidential and proprietary to SAP SE or an SAP affiliate company and may not be disclosed without the permission of SAP SE or the respective SAP affiliate company. This presentation is not subject to your license agreement or any other service or subscription agreement with SAP SE or its affiliated companies. SAP SE and its affiliated companies have no obligation to pursue any course of business outlined in this document or any related presentation, or to develop or release any functionality mentioned therein. This document, or any related presentation and SAP SE or an SAP affiliate company's strategy and possible future developments, products and or platforms directions and functionality are all subject to change and may be changed by SAP SE and its affiliated companies at any time for any reason without notice. The information in this document is not a commitment, promise or legal obligation to deliver any material, code or functionality. This document is provided without a warranty of any kind, either express or implied, including but not limited to, the implied warranties of merchantability, fitness for a particular purpose, or non-infringement. This document is for informational purposes and may not be incorporated into a contract. SAP SE and its affiliated companies assume no responsibility for errors or omissions in this document, except if such damages were caused by SAP SE or an SAP affiliate company's willful misconduct or gross negligence.

All forward-looking statements are subject to various risks and uncertainties that could cause actual results to differ materially from expectations. Readers are cautioned not to place undue reliance on these forward-looking statements, which speak only as of their dates, and they should not be relied upon in making purchasing decisions.

## **Release Notes**

This document contains shared release notes and planned changes. Shared release notes and planned changes document features and changes that apply to SAP Concur solutions site-wide or to multiple SAP Concur products and services. They include but are not limited to:

- Security-related features and changes such as annual security certificate renewals and changes in support for security ciphers and protocols.
- Site-wide UI features and changes such as changes to the home page, changes to the site header or footer, or the implementation of new site-wide UI themes.
- Sign-in process features and changes such as the addition or removal of signin features, URL changes, and domain name changes.
- Production and test environment features and changes.
- Global settings or administration page features and changes such as the addition of new site-wide settings or changes to the design of the administration pages.
- Changes to processes such as where and when release notes are published.

For New Features and Changes that apply to a single product and/or service see the release notes for that product or service. Links to the product and service-specific release notes can be found on the following pages:

- Professional Edition
- Standard Edition

## **Data Retention**

### **\*\*Ongoing\*\* Pause and Resume Data Retention Site-Wide**

Information First Published	Information Last Modified	Feature Target Release Date
March 18, 2024	March 22, 2024	March 31, 2024
Any changes since the prev	ious monthly release are highlighted	in yellow in this release note.

#### Applies to:

### **All Products | All Editions**

### Overview

On March 31, 2024, SAP Concur plans to implement the Data Retention pause and resume feature. This feature enables data retention administrators to pause and resume data retention activity site wide.

### **BUSINESS PURPOSE / CLIENT BENEFIT**

This change provides the data retention administrator more flexibility and control over the SAP Concur data retention feature.

#### Admin Experience

After they have configured the data retention feature for their site, the data retention administrator can pause and resume the SAP Concur Data Retention feature. This option pauses data retention activity for the entire site.

Before pausing or resuming data retention:

- Administrators from different parts of the client's business should coordinate with each other.
- Client administrators should consider the impact of pausing or resuming data retention on policies with different timeframes.
- **IMPORTANT**: To avoid non-compliance with internal or external Data Protection and Privacy requirements, Data Retention should not be paused for periods of time longer than is necessary. The client administrator is responsible for pausing and resuming their data retention activity.

ata Rete	ntion		
Settings	Monitor		
Pause All Deletic	on		Pause Specific User
Use Pause functionali Pause All Data Del		ving data detention processes of ALL data.	Hold can be placed on a specific user so that none of that user's data will be impacted (removed) by the Data Retention process. To temporarily pause the deletion of data for a specific user, go to Manage Users Page

**NOTE:** The Data Retention pause and resume feature is only intended for short term use. When applicable, the **Hold User** feature, which pauses data retention for a specific user, should be used.

#### Configuration / Feature Activation

After they have configured SAP Concur data retention, this option is automatically available to the data retention administrator.

## **File Transfer**

### **\*\*Ongoing\*\* New IP Addresses for DNS Endpoints**

Information First Published	Information Last Modified	Feature Target Release Date		
February 23, 2024		February 17 and April 27, 2024		
Any changes since the previous monthly release are highlighted in yellow in this release note.				

#### **Applies to:**

#### All Products | All Editions

#### Overview

On February 17, 2024, the DNS Endpoint IP addresses assigned to EU2 (mft-eu2.concursolutions.com) were changed to the following:

- 35.158.86.168
- 52.57.240.84
- 3.78.40.190

On April 27, 2024, the DNS Endpoint IP addresses assigned to US2 (mft-us2.concursolutions.com) will be changed to the following:

- 54.218.238.142
- 35.81.128.239
- 44.240.39.69

**NOTE:** Because IP addresses are subject to change, for clients who allow list incoming network traffic, SAP Concur recommends allow-listing the DNS endpoint rather than the associated IP addresses.

#### **BUSINESS PURPOSE / CLIENT BENEFIT**

This change helps to improve the security of SAP Concur solutions.

#### Admin Experience

This change is transparent to most clients.

Clients who allow-list IP addresses, must update their allow lists.

#### Configuration / Feature Activation

This change occurs automatically.

If your company uses allow lists and you have allow-listed the previous IP addresses, you must update your allow list. SAP Concur recommends allow-listing the file transfer DNS endpoint (mft-eu2.concursolutions.com or mft-us2.concursolutions.com) rather than allow-listing the associated IP addresses.

## **Financial Integration**

## **Drop-down List in Employee ID Field**

Information First Published	Information Last Modified	Feature Target Release Date		
March 22, 2024		March 15, 2024		
Any changes since the previous monthly release are highlighted in yellow in this release note.				

#### Applies to:

#### Travel w/Spend, Expense, Invoice | Standard Edition

#### Overview

For some clients with Standard Edition who are connected to QuickBooks, Xero, or Sage Intacct, the **Employee ID** field on the Travel user account page is now a drop-down list field.

This change impacts clients with Expense or Invoice Standard edition combined with Travel Professional edition who are also integrated with QuickBooks Online, Xero, or Sage Intacct.

#### BUSINESS PURPOSE / CLIENT BENEFIT

This change supports a future feature targeted for Q3 of 2024.

More information about the planned feature will be included in future release notes.

## Manually Synchronize List Items Between SAP Concur and Sage Intacct

Information First Published	Information Last Modified	Feature Target Release Date
March 8, 2024		March 8, 2024
Any changes since the prev	in yellow in this release note.	

#### Applies to:

#### Expense, Invoice | Standard Edition

#### Overview

Beginning on March 8, 2024, clients with the Sage Intacct integration will be able to manually import list items from Sage Intacct into their SAP Concur solutions.

#### BUSINESS PURPOSE / CLIENT BENEFIT

This change enables clients to synchronize list items between Sage Intacct and SAP Concur solutions.

#### Admin Experience

A new **List Item Import** section is available on the **Accounting** page.

List item import	
List item import option can only be initiated every 24 hours.	
Last Sync time: 2/19/24, 4:04:10 PM MST	
Start Import List Items	

In the **List Item Import** section, the administrator can click **Start Import List Items** to synchronize list items between Sage Intacct and SAP Concur solutions.

NOTE: The list items can only be synchronized once every 24 hours.

#### Configuration / Feature Activation

The new option is automatically available to clients with the Sage Intacct integration.

## Help Menu

## **Contact Support Link in Help Menu**

Information First Published	Information Last Modified	Feature Target Release Date		
March 8, 2024		Late February 2024		
Any changes since the previous monthly release are highlighted in yellow in this release note				

#### Applies to:

#### All Products | All Editions

#### Overview

In late February 2024, SAP Concur updated the **Contact Support** link so that when it is available, it is available in the SAP Concur solutions **Help** menu. Prior to this change, the **Contact Support** link was sometimes available from the **Home** menu.

## **NOTE:** The **Contact Support** link is only available to users with the SAP Concur ASC role.

0	8
Get Assistance	
Explore Interactive Help	
Chat with a Live Agent	
○ Speak with a Live Support Specialist	
Start a Co-Browsing Session	
Product Resources	
Training	
Travel Help	
Expense Help	
Invoice Help	
Supplier Portal Help	
Request Help	
Administration Resources	
Travel Administration Help	
SAP Concur Community	
Contact Support	
Service Description Guide	

#### BUSINESS PURPOSE / CLIENT BENEFIT

This change helps to ensure a consistent user experience when accessing the **Contact Support** link.

#### Configuration / Feature Activation

This change occurred automatically.

## Home Page

## **\*\*Ongoing \*\* SAP Concur Homepage Changes**

Information First Published	Information Last Modified	Feature Target Release Date		
December 4, 2020	January 19, 2024	Q4 2021 – January/February 2024		
Any changes since the previous monthly release are highlighted in yellow in this release note.				

#### **Applies to:**

#### All Products | All Editions

#### Overview

In Q4, 2021, SAP Concur began redirecting clients to a new homepage. The appearance of the new homepage is identical to the previous SAP Concur homepage. The new homepage has enhanced functionality when services become temporarily unavailable.

The roll out of the new homepage is phased:

**Phase 1:** In October of 2021, SAP Concur began redirecting Concur Expense, Concur Invoice, and Concur Request clients in the US Datacenter to the new homepage.

**Phase 2:** In December 2021, SAP Concur began redirecting Concur Expense, Concur Invoice, and Concur Request clients in the EU Datacenter to the new homepage.

**Phase 3:** In late January/early February 2024, SAP Concur will begin redirecting the remaining clients in the US and EU datacenters to the new homepage. The remaining clients include those with Concur Travel standalone or Concur Travel with Expense, Invoice, and/or Request.

#### BUSINESS PURPOSE / CLIENT BENEFIT

This change ensures that the SAP Concur homepage is available even when some services are unavailable and improves the consistency of the sign in experience.

#### What the User Sees

With the old homepage, when a user signs into their SAP Concur products, they see their homepage.

**NOTE:** The appearance of the homepage varies depending on which products and services are enabled for the client and the permissions assigned to the user.

#### **Example Home Page**

SAP Concur C Home -			@ cs
SAP Concur C	+ 02 New Authorization Requests	00 00 01 Invoices Available Cypen Expenses Reports	
My Tasks			
00 Required Approvals →	00 Available Expenses →	01 Open Reports -	
Great! You currently have no approvals.	You currently have no available expenses.	Travel Expense	
THE BEST RUN	cur 🖸		

If some products or services are unavailable while other products and services are up and running, a modified version of the user's homepage similar to the following appears:

ALERTS							
able to use some services. The tiles below show green if the service you may try using a service by clicking	You have been successfully logged in, but unfortunately one or more of our services appears to be unavailable at the moment. While we work to fix the outage, you still may be able to use some services.  • The tiles below show green if the service appears to be working, and red if the service appears to be unavailable. • You may try using a service by clicking its tile or the associated menu option. Services that show red may not function as expected. • If you need a service that isn't available, you can log out and try again at a later time.						
MY APPLICATIONS	•	٠	×				
Home	Requests	Travel	Expense				
Invoice	App Center						

After a client is migrated to the new homepage, if one or more services are unavailable, when a user signs in to their SAP Concur products, they see the usual homepage, but if the user navigates to a page for a service that is unavailable, they will see a page similar to the following:

Invoice Manager My tasks		
Required Approvals Sorry, something went wrong.		

After migration to the new homepage, if all services are available, this change is transparent to the user and they see a homepage that is identical to the premigration homepage.

#### Configuration / Feature Activation

This change occurs automatically; there are no configuration or activation steps.

## Import/Extract

## Add Test User Account Through Employee Import Record 305

Information First Published	Information Last Modified	Feature Target Release Date		
February 23, 2024		Late February / Early March		
Any changes since the previous monthly release are highlighted in yellow in this release note.				

#### Applies to:

#### Expense, Invoice, Request | Professional Edition

#### Overview

In late February/early March, SAP Concur plans to add an **Is Test User** field to Employee Import record type 305.

For information about Employee Import record type 305, refer to <u>Shared:</u> <u>Employee Import Specification</u>.

The **Is Test User** field enables admins to create test user accounts through the Employee Import feature.

For more information about test user accounts, refer to the <u>Shared: Test User</u> <u>Setup Guide</u>.

**NOTE:** A test user can only be configured when the user account is created.

#### BUSINESS PURPOSE / CLIENT BENEFIT

This change enables admins to create test users through the Employee Import feature.

Previously, test users could be created manually by selecting the **Is a Test User** option during user account creation and via the User Provisioning Service (UPS) API.

For information about manually creating a test user, refer to the <u>Shared: Test</u> <u>User Setup Guide</u>. For information about the UPS API, refer to <u>User</u> <u>Provisioning Service</u> on the SAP Concur developer portal.

#### Admin Experience

When formatting the employee import file, position number 99 (Is Test User) of the 305 record type can be set to **Y**. When set to **Y** the relevant user account is set to **Is Test User**.

The **Is Test User** field has the following characteristics:

- If the field is set to **Y**, the new user account is a test user account.
- If the field is set to **N**, the new user account is not a test user.
- If the field is left blank, the new user account is not a test user.
- The **Is Test User** field can only be set to **Y** when the user account is created.
  - An existing user account cannot be converted to a test user account.
  - A test user account cannot be converted to a user account.

After the account is imported, the **Is a Test User** field on the user account page in SAP Concur is checked (enabled).

Employee Administration Coun	try/Region	Country of Residence		Region		State/Province	
	~	Select one	~		~	Select one	
Reimbursement Currency	_ (	Is a Test User?		Expense Audit Required		Reimbursement Method	
Select one	~	2		Audit required conditionally	~	Select one	~
Default Language	C C	•0					
English (United States)	~						

#### Configuration / Feature Activation

This change occurs automatically.

#### **User Data Extract Feature**

Information First Published	Information Last Modified	Feature Target Release Date					
January 19, 2024		March 16, 2024					
Any changes since the previous monthly release are highlighted in yellow in this release note.							

#### Applies to:

#### Travel w/Expense, Expense, Invoice, Request | Professional & Standard

#### Overview

On March 16, 2024, SAP Concur plans to implement a feature that enables a company administrator with either the Import/Extract Administrator or Import/Extract Monitor role to download extracted user data. The user data extract feature will be available from the **User Data Extracts** tab on the **Import/Extract Monitor** and **Import/Extract Administrator** pages.

#### BUSINESS PURPOSE / CLIENT BENEFIT

The user data extract feature enables client administrators to download extracted user data after the data is made available on the **User Data Extracts** tab.

**NOTE:** This feature requires that a request for user data be submitted by a client's Authorized Support Contact (ASC). This data is typically requested with relation to GDPR requirements. This feature is not intended for general use.

#### Admin Experience

An admin with the required role can access the **User Data Extracts** tab on the **Import/Extract Monitor** or **Import/Extract Administrator** page.

- **NOTE:** User data will not appear on the **User Data Extracts** page until a client ASC has requested the data and the request has been processed by SAP Concur internal staff.
- To access the User Data Extracts page and download available user data:
  - 1. Under Administration click Tools and then click Import/Extract Monitor or Import/Extract Administrator.
  - 2. On the **Import/Extract Monitor** or **Import/Extract Administrator** page, click the **User Data Extracts** tab.

Import/Extr	Import	/Ex	tract	Admi	nistra	ator	
Scheduled Jobs Imports Use	r Data Extracts	Scheduled Jobs	Imports	Configure Im	port Definitions	User Data Ext	File Name
Import Name	Import Type†=	Employee ID		orce Case	Request D		
Employee Import	Employee Import	810000175000	0015		02/22/2024	4 11:05 AM	Extract_u
Exchange Rates	Exchange Rates	810000175000	0025		02/22/2024	4 09:59 AM	Extract_u

3. In the **Download File** column, in the row for the data you want to download, click **Download.** 

mployee ID S	alesForce Case	Request Date‡₹	File Name	Download Fi
300021493000 1	23456789012345	02/07/2024 10:01 PM	Extract_user_data_8000214930000294285_123456789012345_1707361277230.	Download
300021493000 0	02	02/07/2024 11:11 AM	Extract_user_data_8000214930000294285_002_1707322286249.xlsx.pgp	Downwad

**NOTE:** After downloading the extracted user data, you are responsible for appropriate handling of the user's data and delivery of the data to the user.

#### Configuration / Feature Activation

This change occurs automatically; The feature is only visible to client administrators with the required roles.

## **Profile Settings / Security**

### **\*\*Ongoing\*\* Temporary Security Changes to User Profile**

Information First Published	Information Last Modified	Feature Target Release Date						
July 6, 2023	December 8, 2023	June 28, 2023						
Any changes since the prev	Any changes since the previous monthly release are highlighted in yellow in this release note.							

#### Applies to:

#### Travel, Expense, Invoice, Request | Professional & Standard

#### Overview

The evolving cybersecurity landscape requires that SAP Concur temporarily adopt the following security measures when editing the following profile options for an end-user:

#### End User Experience

#### Email 1

 If an end user changes an email address in the Email Addresses section of the My Profile - Personal Information page, a confirmation email is sent to both the old and updated email addresses. For example, if a user changes the email address associated with Email 1, a confirmation email is sent to both the previous (changed) and new Email 1 addresses. And if the Email 2 email address is changed, a confirmation email is sent to both the old and new Email 2 email addresses. • Existing profile settings that prevent the email change notification from being sent are ignored and the emails are sent to the end-user as stated in the previous bullet.

#### Last Name

- End users who sign in via SSO: End users who sign in to SAP Concur Solutions via SSO can update the Last Name field on the My Profile -Personal Information page.
- End users who sign in using a username and password: The system prevents users who sign in using a username and password from updating the Last Name field on the My Profile Personal Information page. An administrator can change the information in the Last Name field through the User Administration page.

#### Administrator Experience

- Administrators can still change the **Last Name** field of a user's profile through the **User Administration** page.
- Administrators can also continue to update the **Last Name** field of a user's profile through the Concur API, import file, and feed options.

#### BUSINESS PURPOSE / CLIENT BENEFIT

These changes help to ensure the integrity of SAP Concur client data.

#### Accounts Disabled by SAP Concur

During routine monitoring activities, SAP Concur may notice abnormal changes to user profiles including name, primary email address, secondary email address, and potentially fraudulent travel bookings. The accounts within your environment that may be linked to fraudulent activity may be disabled. To reenable these accounts, please work directly with your account administrator, or SAP Concur Support. We encourage all clients to adhere to strong password security measures and configurations. For further information, please visit the Password Security article on the SAP Help Portal <u>Password Security | SAP Help Portal</u>.

#### Configuration / Feature Activation

This security change is enforced by default for all applicable products. No change to this behavior is available to the client at this time and the client will be notified of any changes they may need to make in a future release.

**IMPORTANT:** These changes are temporary and will be reversed in the future: clients will be informed of these changes in a subsequent release.

## SAP Concur User Assistance

## **\*\*Ongoing\*\* Links From the SAP Concur Solutions UI to Product** Documentation Removed

Information First Published	Information Last Modified	Feature Target Release Date					
May 12, 2023	March 09, 2024	End of March 2024					
Any changes since the previous monthly release are highlighted in yellow in this release note.							

#### **Applies to:**

#### All Products | All Editions

#### Overview

Some pages in the SAP Concur solutions UI included links to product documentation or other content. To better align with SAP best practices, in June 2023, SAP Concur began removing direct links from the SAP Concur solutions UI that point to product documentation on concurtraining.com. This process will be completed at the end of March 2024.

**NOTE:** The SAP Help Portal is the central source for all product documentation, release notes, and other content. SAP Concur clients can use the <u>SAP Concur</u> page on the SAP Help Portal to find the complete library of SAP Concur solutions documentation.

#### BUSINESS PURPOSE / CLIENT BENEFIT

This change is being made for the following reasons:

- This change better aligns with SAP best practices.
- Links to product documentation from the SAP Concur solutions UI point to English-only content. This experience is not optimal for users that view the UI in languages other than English.
- Direct links to a single document prevent the user from viewing and navigating the entire content library.
- SAP Concur plans to move its product documentation from concursolutions.com to the SAP Help Portal.
  - For more information, refer to the **\*\***Planned Changes**\*\*** SAP Concur Product Documentation Moving to the SAP Help Portal release note in this document.

#### Admin and End-User Experience

Links to product documentation on concursolutions.com—for example, links to SAP Concur user and setup guides—will be removed from SAP Concur solutions UI pages.

#### Example

Company Admin Home	User Import
Company Admin	Upload File Review Import Results
User Administration User Administration Add User	The User Import can be used to import new users and update existing user information. The User Import requires Microsoft Excel and a user import template formatted to your organization's specifications. To download the user import base template:
Self-Registration Setup Self-Registration Approval Send Mobile Instructions User Permissions	1. Make sure all other Excel spreadsheets are closed.     2. Click on one of the following template link:     User Import Information , Credit Card Information , Bank Account Information .     3. Save the file to your computer.     4. Open the file using Microsoft Excel.
Data Retention	You can enter user data directly in this file, or use it as a guide to generate the user import spreadsheet.
Data Retention	Note: all cells in the spreadsheet must be formatted as text to prevent loss of data. Refer to the <u>User cultication</u> for detailed information on how to populate the spreadsheet. To upload a user import spreadsheet: 1. Click <b>Browse</b> 2. Locate the user import spreadsheet and click <b>Open</b> .

#### Configuration / Feature Activation

This change was made in phases, starting in 2023. The process of removing the links will be completed at the end of March 2024.

## **SAP Fiori Themes**

## **\*\*Ongoing\*\* SAP Fiori Horizon Themes for Concur Mobile and Web**

Information First Published	Information Last Modified	Feature Target Release Date
February 10, 2023	January 19, 2024	Phased release: May 2023 through April 10, 2024
Any changes since the prev	ious monthly release are highlighted	in <mark>yellow</mark> in this release note.

#### **Applies to:**

#### All Products | All Editions

#### Overview

SAP Concur has adopted the SAP Fiori with Horizon visual design theme family as the default appearance for SAP Concur solutions.

Implementation of the SAP Fiori with Horizon visual design theme impacts the look and feel of SAP Concur solutions by updating fonts, font sizes, icons, colors, and shapes. In addition, in both the SAP Concur mobile and web UI, navigation from the home page is slightly modified. Introduction of the new design themes has been phased beginning on May 20, 2023. SAP Concur plans to fully implement the new themes, decommissioning the current, legacy (Gateway) theme, on April 10, 2024.

**NOTE:** The legacy (Gateway) theme is not available to new clients. New clients automatically default to the Fiori for Horizon Morning Horizon theme.

#### **BUSINESS PURPOSE / CLIENT BENEFIT**

These changes improve the overall user experience, better support accessibility features, and help provide a consistent user experience across all SAP products.

#### Admin Experience

#### MOBILE

SAP Concur has implemented SAP Fiori with Horizon in the Mobile app.

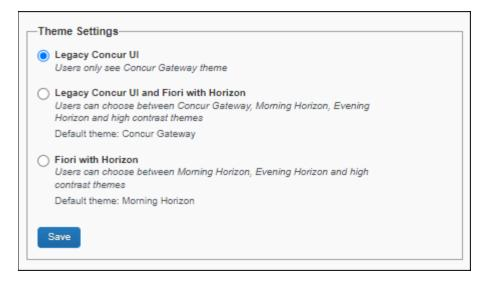
#### WEB UI

SAP Concur began implementing SAP Fiori with Horizon themes in phases beginning in May 2023:

**Phase 1 – May 20, 2023, and June 22, 2023**: On May 20, 2023, SAP Concur implemented **Theme Settings** for SAP Concur Professional edition clients and for most Standard edition clients. On June 22, 2023, **Theme Settings** were enabled for the remaining Standard edition clients.

During phase 1, admins with the required permissions accessed **Theme Settings** to choose between the following options:

- Legacy Concur UI: End users only see the legacy Concur Gateway theme.
- Legacy Concur UI and Fiori Horizon: End users see the legacy Concur Gateway theme by default. On the **Profile Settings > System Settings** page, they can choose between the Concur Gateway theme, Morning Horizon, Evening Horizon, and high contrast themes.
- Fiori Horizon: End users see Morning Horizon by default. On the Profile Settings > System Settings page they can choose between the Morning Horizon, Evening Horizon, and high contrast themes.



**Phase 2 – Beginning October 2, 2023:** On October 2, 2023, SAP Concur began setting Morning Horizon as the default SAP Concur UI theme for most clients.

**NOTE:** Clients in the China Datacenter entered Phase 2 on January 8, 2024. As of January 8, 2024, these clients will proceed to Phase 3 on April 10, 2024, as documented in the sections that follow.

New clients automatically default to the Morning Horizon theme. Existing SAP Concur client admins have access to **Theme Settings** and can revert to the legacy Concur Gateway theme.

**NOTE:** Admins for preexisting Concur entities can choose either the legacy Concur Gateway theme or SAP Horizon for Fiori themes. A hybrid option that enables both sets of themes is not available.

**Phase 3 – April 10, 2024:** SAP Concur plans to decommission the legacy Concur Gateway theme. When it is decommissioned, Morning Horizon will become the default theme and end users will be able to choose between Morning Horizon, Evening Horizon, and high contrast themes. The Gateway theme and **Theme Settings** will no longer be available. Users who have not yet enabled Horizon for Fiori themes will automatically be switch to Morning Horizon.

**NOTE: Clients with SAP Fiori Quartz themes**: On October 2, 2023, SAP Concur will decommission the SAP Fiori 3 Quartz themes and clients with SAP Fiori 3 Quartz themes will automatically default to the SAP Fiori with Horizon visual themes.

#### Implementation Schedule for Clients with Concur Budget

Currently, some screens in Budget are not fully compatible with Horizon for Fiori themes.

**NOTE:** This does not impact SAP Concur mobile app. Budget clients already have access to the new theme on the mobile app.

To address this issue, clients with Budget will be migrated to the new themes on the following schedule:

**Phase 1 – October 2023:** During phase 1, Budget clients can opt in to the Horizon for Fiori themes. The opt-in phase will last approximately 90 days.

**Phase 2 – January 8, 2024:** on January 8, 2024, Morning Horizon will become the default SAP Concur UI theme for clients with Budget. The process of updating all existing SAP Concur clients to the new default setting might take some time.

**NOTE:** New clients with Budget will automatically default to the Morning Horizon theme. The legacy (Gateway) theme is not available to new clients.

When Morning Horizon becomes the default UI theme for clients with Budget in January, existing SAP Concur client admins will have access to **Theme Settings** and will be able to revert to the legacy Concur Gateway theme.

**NOTE:** As of January 8, when Morning Horizon becomes the default UI theme for clients with Budget, there will no longer be a hybrid option in **Theme Settings**. Client must configure either the legacy (Gateway) theme or the default Horizon for Fiori themes.

**Phase 3 – April 10, 2024:** On April 10, 2024, SAP Concur plans to decommission the legacy Concur Gateway theme for all clients, including clients with Budget. When it is decommissioned, Morning Horizon will become the default theme and end users will be able to choose between Morning Horizon, Evening Horizon, and high contrast themes.

#### TMC Experience

The **Theme Settings** page is available in Global View.

#### End User Experience

With the SAP Fiori with Horizon visual design themes, the overall look of SAP Concur solutions is updated with new fonts, icons, colors, and shape design.

#### LEGACY PAGE DESIGN EXAMPLE

SAP Concur 🖸	Requests	Travel	Expense	Invoice	Approvals	Reporting -	App Center		Administ	ration •   Help • Profile • 😞
SAP Concu	ır C				+ New	<b>OO</b> Required Approvals	03 Authorization Requests	00 Invoices	<b>OO</b> Available Expenses	<b>01</b> Open Reports

#### SAP FIORI WITH HORIZON DESIGN EXAMPLE

SAP Concur 🖸 Home 🗸						0	8
SAP Concur C	+ New	<b>00</b> Required Approvals	03 Authorization Requests	<b>00</b> Invoices	<b>00</b> Available Expenses	<b>01</b> Open Reports	

Navigation from the SAP Concur home page is also slightly modified so that it is simpler and more consistent with other SAP products.

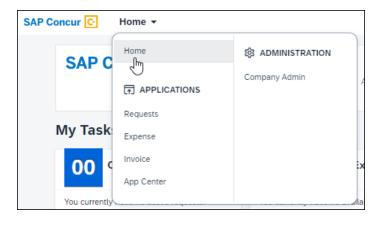
#### LEGACY HOME PAGE NAVIGATION

With the legacy theme, navigation from the home page relies on product tabs and the **Administration** menu.

SAP Concur C	Requests	Travel	Expense	Invoice	Approvals	Reporting 🗸 🖌	App Center		Administ	ration ▼   Help ▼ Profile ▼
SAP Concur	Ċ				+ New	<b>00</b> Required Approvals	03 Authorization Requests	00 Invoices	<b>00</b> Available Expenses	<b>01</b> Open Reports

#### SAP FIORI WITH HORIZON HOME PAGE NAVIGATION

With the SAP Fiori with Horizon visual design theme, navigation from the Concur home page to Concur product and administration pages is consolidated in the **Home** menu.



#### Configuration / Feature Activation

SAP Concur is implementing these changes through a phased approach that began in May 2023 and is targeted to be completed in April 2024.

## **Planned Changes**

The following features and changes are targeted for future releases. SAP Concur solutions reserves the right to postpone implementation of – or completely remove – any enhancement/change mentioned here.

## Authentication

### **\*\*Planned Changes\*\* HMAC Authentication to be Decommissioned**

Information First Published	Information Last Modified	Feature Target Release Date						
December 1, 2023		Q3 2024						
Any changes since the prev	Any changes since the previous monthly release are highlighted in yellow in this release note.							

#### Applies to:

#### All Products | All Editions

#### Overview

SAP Concur support for Hash-Based Message Authentication Code (HMAC) was deprecated in July 2021. In Q3 of 2024 the HMAC service will be decommissioned and authentication to SAP Concur solutions through HMAC will no longer work.

SAP Concur provides a Single Sign-On self-service option that enables client admins to setup their SAML v2 connections without involving an SAP Concur support representative. SAML v2 supports the use of multiple identity providers.

For more information about the Single Sign-On self-service option, refer to the <u>Shared: Single Sign-On Overview</u> and the <u>Shared: Single Sign-On Setup</u> <u>Guide</u>.

#### ACTION REQUIRED

If you are already using SSO or another supported authentication method other than HMAC, you do not need to take any action.

If you are using only HMAC to access SAP Concur solutions, to avoid disruption of service, you must update your authentication method before HMAC is decommissioned in Q3 of 2024.

If users attempt to authenticate to SAP Concur solutions through HMAC after the HMAC service is decommissioned in Q3 of 2024, they will be denied access.

#### BUSINESS PURPOSE / CLIENT BENEFIT

This change provides better security and improved support for users logging in to SAP Concur products and services.

#### Configuration / Feature Activation

This change will occur automatically.

More information about this change will be provided in future release notes.

### **\*\*Planned Changes\*\* Legacy Authentication Retirement**

Information First Published	Information Last Modified	Feature Target Release Date						
March 18, 2024		July 11, 2024						
Any changes since the prev	Any changes since the previous monthly release are highlighted in yellow in this release note.							

#### **Applies to:**

#### All Products | All Editions

#### Overview

Legacy Authentication was deprecated on February 4, 2017:

#### Pre-2017 Authorization Deprecated

SAP Concur plans to discontinue all support for this authentication method on July 11, 2024. To avoid disruption of service, clients who currently use Legacy Authentication should take immediate action to transition to JSON Web Token (JWT) authentication.

#### BUSINESS PURPOSE / CLIENT BENEFIT

This change improves the security of SAP Concur solutions.

#### Configuration / Feature Activation

This change will occur automatically.

#### **\*\*Planned Changes\*\* Sign In To SAP Concur Without a Password**

Information First Published	Information Last Modified	Feature Target Release Date
February 9, 2024		Q2 2024
Any changes since the previous monthly release are highlighted in yellow in this release note.		

#### Applies to:

#### All Products | All Editions

#### Overview

In Q2 2024, SAP Concur plans to enable users who sign in to SAP Concur solutions with a username and password to sign in without a password. When the feature is enabled, a user who does not want to enter a password during sign in will have the

option to send a one-time link to the email address associated with their SAP Concur personal profile.

#### BUSINESS PURPOSE / CLIENT BENEFIT

For users who do not want to enter a password during sign in, this feature enables the user to sign in quickly and efficiently through a one-time link.

#### End-User Experience

During the sign-in process, users will have the option to send a sign-in link to the **Email 1** and/or **Email 2** email address configured in the **Email Addresses** section of the **My Profile – Personal Information** page in SAP Concur solutions.

Users who do not have access to the **Email Addresses** section of the **My Profile** – **Personal Information** page—for example, invoice-only users—must have a valid email address associated with their user account. The email address associated with their account can be confirmed by their company's Concur user administrator.

#### Configuration / Feature Activation

This change will occur automatically.

### **\*\*Planned Changes\*\* Two-Factor Authentication Enhancements**

Information First Published	Information Last Modified	Feature Target Release Date
March 22, 2024		Q2 2024
Any changes since the previous monthly release are highlighted in yellow in this release note.		

#### Applies to:

#### All Products | All Editions

#### Overview

In Q2 2024, SAP Concur plans to implement enhancements to the instruction for the Two-Factor Authentication setup process.

#### BUSINESS PURPOSE / CLIENT BENEFIT

These changes improve the on-screen instructions when setting up Two-Factor Authentication.

#### End-User Experience

Users will be presented with more clear and concise instructions when setting up Two-Factor Authentication. For example, the setup screen will be updated to provide step-by-step instructions.

#### Before Example

< Sign In	< Sign In
	com
ad interaction	Set Up Two-factor Authentication
Set Up Two-factor Authentication You must set up two-factor authentication to continue sign-in. Use your authenticator app (such as Microsoft Authenticator or Google Authenticator) to scan the QR code below.	Step 1: Download or open an authenticator app (such as Microsoft Authenticator, Google Authenticator or your company's preferred authenticator app).
	Step 2: In the authenticator app, add SAP Concur by scanning the QR code below or by entering the manual setup key.
Can't scan the QR code?	Show manual setup key
Set up manually with a key Authentication Code	Step 3: Enter the 6-digit code shown in the authenticator
	app
Sign In	Sign In
Need help signing in	Need help signing in
Learn about SAP Concur for your business	Learn about SAP Concur for your business

#### Configuration / Feature Activation

This change will occur automatically.

More information about these changes will be included in future release notes.

## **Data Retention**

#### **\*\*Planned Changes\*\* New Year-End Time Basis Option**

Information First Published	Information Last Modified	Feature Target Release Date
March 18, 2024		Q2 2024
Any changes since the previous monthly release are highlighted in yellow in this release note.		

#### Applies to:

#### All Products | All Editions

#### **Overview**

In Q2 of 2024, SAP Concur plans to add a new site-wide data retention time basis option, Year-end Date. This option enables the client administrator to specify that

#### After Example

the data retention period for their site begins at the end of the year in which data is received.

Prior to this change, there was only one time basis for data retention, Record Anniversary Date (RAD). The RAD time-basis is based on each record's actual Anchor Date, not the end of the year in which the Anchor Date occurred. RAD is the default setting.

**NOTE:** There can only be one time basis selected for the entire SAP Concur entity.

#### BUSINESS PURPOSE / CLIENT BENEFIT

This change enables clients to align their data retention with regulations that stipulate that data retention periods begin at the end of the year data is received.

#### Admin Experience

When configuring the data retention feature, the administrator will choose which time basis to apply to their site. This setting can be changed but is always site wide.

If the admin chooses Year-end Date, they are prompted to set the month and day for the year-end retention time basis. The year end month and date can be set per retention policy in the same way that different retention timeframes can be set per policy.

**IMPORTANT:** If their retention configuration uses the Year-end time basis with different values per policy for the year-end month and date, client administrators should coordinate with each other when using the Data Retention pause and resume feature.

To avoid non-compliance with internal or external Data Protection and Privacy requirements, data retention should not be paused for periods of time longer than is necessary.

The client administrator is responsible for pausing and resuming their Data Retention activity.

#### Configuration / Feature Activation

The new option will automatically be available to the Data Retention administrator.

## **File Transfer**

## **\*\*Planned Changes\*\* Cipher Security Policy Change for Clients and Vendors**

Information First Published	Information Last Modified	Feature Target Release Date
February 9, 2024		April 16, 2024
Any changes since the previous monthly release are highlighted in yellow in this release note.		

#### Applies to:

#### All Products | All Editions

#### Overview

This release note is intended for technical staff responsible for file transmissions with SAP Concur solutions. For our clients and vendors participating in data exchange through SFTP, SAP Concur plans to make changes that provide greater security for those file transfers.

On April 16, 2024, SAP Concur plans to update its file transfer security policy from TransferSecurityPolicy-2020-06 to TransferSecurityPolicy-2022-03.

This release note pertains to the following file transfer DNS endpoints:

- EU2 AWS Transfer Site: mft-eu2.concursolutions.com
- US2 AWS Transfer Site: mft-us2.concursolutions.com
- **IMPORTANT:** If you are using client software that does not support TransferSecurityPolicy-2022-03, you must move to supported SFTP client software before April 16, 2024.
- For more information about transfer security policies, including a list of supported cryptographic algorithms, refer to <u>Security polices for AWS</u> <u>Transfer Family</u> and <u>Cryptographic Algorithms</u> on the AWS documentation web site.

#### BUSINESS PURPOSE / CLIENT BENEFIT

This change provides greater security for file transfers.

#### Configuration / Feature Activation

This change occurs automatically.

For more information about SAP Concur file transfers, refer to <u>Shared: AWS</u> <u>File Transfer for Clients and Vendors</u>.

## **SAP Concur**

### **\*\*Planned Changes\*\* New SAP Concur Outbound IP Addresses to be Added**

Information First Published	Information Last Modified	Feature Target Release Date	
February 9, 2024	March 22, 2024	<mark>Q3 2024</mark>	
Any changes since the previous monthly release are highlighted in yellow in this release note.			

#### **Applies to:**

#### All Products | All Editions

#### Overview

In Q3 2024, SAP Concur plans to increase the outbound IP addresses used to transfer data from SAP Concur to clients.

Most clients will not need to take any action when this change is made. However, clients who use IP address allow lists to restrict inbound traffic from SAP Concur solutions, will need to add the new IP addresses to their allow lists.

#### BUSINESS PURPOSE / CLIENT BENEFIT

These changes help to ensure the stability, reliability, and availability of SAP Concur solutions.

#### Configuration / Feature Activation

This change will occur automatically. Most clients do not need to take an action. Clients who use allow lists must add the new IP Addresses to their allow lists.

More information about this change, including information about how to get the new IP addresses, will be included in future release notes.

## SAP Concur User Assistance

## **\*\*Planned Changes\*\* SAP Concur Product Documentation Moving** to the SAP Help Portal

Information First Published	Information Last Modified	Feature Target Release Date	
June 9, 2023	September 15, 2023	Q3 2024	
Any changes since the previous monthly release are highlighted in yellow in this release note.			

#### Applies to:

#### All Products | All Editions

#### Overview

Currently, most SAP Concur product documentation is published to concurtraining.com. SAP Concur User Assistance is targeting the third quarter of 2024 to publish all product documentation (such as setup and user guides) to the <u>SAP Help Portal</u>.

- **NOTE:** Some SAP Concur product documentation, such as the monthly admin summaries and end user help topics, is already published to the <u>SAP Help</u> <u>Portal</u>. The <u>SAP Help Portal</u> also provides links to the product documentation published to concurtraining.com so clients are encouraged to bookmark and start using the SAP Help Portal now to access product documentation.
- **! IMPORTANT**: In 2024, after the product documentation is moved to the <u>SAP</u> <u>Help Portal</u>, links and bookmarks that point to the **tech\_pubs** folder on concurtraining.com will stop working. Please update your links and bookmarks to the <u>SAP Help Portal</u> (https://help.sap.com/docs/SAP\_CONCUR).

#### BUSINESS PURPOSE / CLIENT BENEFIT

The <u>SAP Help Portal</u> has improved search capabilities and there is a mechanism for clients to provide feedback. This change also aligns with SAP best practices for the publication of product documentation and prepares the content for future user assistance innovations.

#### Admin Experience

The SAP Concur solutions setup guides, user guides, and fact sheets will continue to be available from the concurtraining.com landing pages until the product documentation is moved to the <u>SAP Help Portal</u>.

Admins can find links to the full SAP Concur product documentation library from the <u>SAP Help Portal</u>.

Please be aware that during this transition there will be procedures and images that do not precisely match your implementation. For example, when SAP Fiori UI themes

are implemented, home page navigation is consolidated under the SAP Concur **Home** menu.

For more information, refer to the <u>SAP Fiori with Horizon Visual Theme for</u> <u>SAP Concur Solutions</u> FAQ.

#### ACTION ITEM

Ensure that you update any custom configuration that you may have that references the **tech\_pubs** folder on concurtraining.com

(https://www.concurtraining.com/customers/tech\_pubs/\*) to point to the <u>SAP Help</u> <u>Portal (https://help.sap.com/docs/SAP\_CONCUR</u>) instead. Custom configuration that may be impacted by this change can come from several sources such as Training Admin, Company Info, and the new travel experience Configurable Message Boards.

#### End-User Experience

End users who access help topics from within SAP Concur solutions will not experience any changes because those help topics are already available from the <u>SAP Help Portal</u> through links provided in the products.

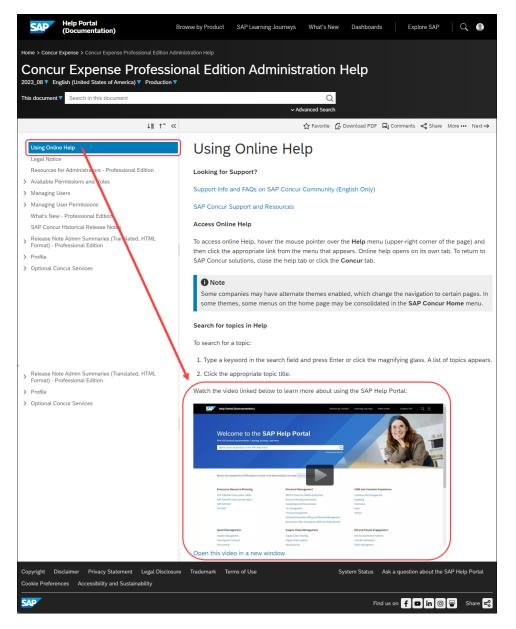
#### **DOWNLOADING PDFs**

Content available from the SAP Help Portal can be selected and downloaded as a custom PDF file. From the SAP Help Portal, click **Download PDF** > **Create Custom PDF**, select the desired topics from the left navigation pane, and click **Create PDF**.



For a video that includes these clicks, refer to the **Using Online Help** topic available from the SAP Help Portal.

#### Example



#### Configuration / Feature Activation

The location change will happen automatically; there are no configuration or activation steps.

The exact date that the product documentation will be available from the <u>SAP Help</u> <u>Portal</u> will be provided in future release notes.

## Accessibility

## **Accessibility Enhancements**

SAP implements changes to better meet current Web Content Accessibility Guidelines (WCAG). Information about accessibility-related changes made to SAP Concur solutions is published on a quarterly basis. You can review the quarterly updates on the <u>Accessibility Updates</u> page.

## **Gender Diversity**

### **Gender Diversity Planned Features and Changes**

SAP Concur is committed to supporting gender diversity. Over time we plan to implement product changes to help ensure that SAP Concur solutions support gender non-binary users. These changes will include but are not limited to support for preferred names, non-binary gender options in travel preferences, and non-binary titles.

These planned changes reflect <u>SAP's commitment to supporting gender diversity</u> and enable gender non-binary users to enter consistent information when making travel arrangements and entering personal information into SAP Concur solutions.

Timelines and details about these ongoing changes will be provided in the <u>SAP</u> <u>Concur release notes</u>.

## **In-Product User Assistance**

## **Client Customized Content**

If your company creates customized content for SAP Concur solutions through a user assistance tool such as SAP Enable Now or Concur User Assistant by WalkMe, the changes described in these release notes might affect your customized content. SAP Concur recommends reviewing the monthly release notes for all of your SAP Concur solutions as well as the Shared Changes Release Notes to confirm whether any of the planned or released changes might impact your internal, customized content.

If any changes in a release impact your content, work with your internal teams to update your content accordingly.

## Subprocessors

### SAP Concur Non-Affiliated Subprocessors

The list of non-affiliated subprocessors is available from the SAP Sub-processors / Data Transfer Factsheets page.

#### • To access the SAP Concur Sub-processors List:

- Click the following link to navigate to the SAP Sub-processors / Data Transfer Factsheets page: SAP Sub-processors / Data Transfer Factsheets
- 2. Sign in to the SAP Support Portal using your Support User ID (S-user) and password.

**NOTE:** SAP customers must sign in to the SAP Support Portal using their Support User ID (S-user) and password. For information about S-User IDs, <u>Your New Support User ID (S-user)</u> and to the <u>Learn All About S-</u> <u>User IDs</u> blog post.

- 3. On the *SAP Sub-processors / Data Transfer Factsheets* page, type "Concur" in the **Search** field.
- 4. In the **Title** column, click **SAP Concur Sub-processors List**.

If you have questions or comments, please reach out to: <u>Privacy-Request@Concur.com</u>

## **Supported Browsers**

#### Supported Browsers and Changes to Support

When changes to browser support are planned, information about those changes will also appear in the <u>Shared Planned Changes</u> release notes.

For information about supported browsers and planned changes to supported browsers, refer to the <u>Concur Travel & Expense Supported Configurations</u> guide.

## Additional Release Notes and Other Technical Documentation

## **Online Help**

You can access release notes, setup guides, user guides, admin summaries, supported configurations, and other resources via the in-product Help menu or directly on the SAP Help Portal.

To access the full set of documentation for your product, use the links in the SAP Concur **Help** menu, or visit the <u>SAP Concur solutions page</u>.

SAP	Help Portal (Documentation)		$\equiv$
	CONCUT English (United States of America)  Ulutions help businesses manage employee travel booking and expense report	ng.	
This product 🔻	Search in all documents related to this product	Q ✓ Advanced Search	
			☆ Favorite

## **SAP Concur Support Portal – Selected Users**

Access release notes, webinars, and other technical documentation on the SAP Concur support portal.

If you have the required permissions, **Contact Support** is available on the SAP Concur **Help** menu and in the SAP Concur page footer.



Click **Contact Support** to access the SAP Concur support portal, then click **Resources**.

- Click **Release/Tech Info** for release notes, technical documents, etc.
- Click **Webinars** for recorded and live webinars.

# © 2024 SAP SE or an SAP affiliate company. All rights reserved.

No part of this publication may be reproduced or transmitted in any form or for any purpose without the express permission of SAP SE or an SAP affiliate company.

SAP and other SAP products and services mentioned herein as well as their respective logos are trademarks or registered trademarks of SAP SE (or an SAP affiliate company) in Germany and other countries. Please see <a href="http://global12.sap.com/corporate-en/legal/copyright/index.epx">http://global12.sap.com/corporate-en/legal/copyright/index.epx</a> for additional trademark information and notices.

Some software products marketed by SAP SE and its distributors contain proprietary software components of other software vendors.

National product specifications may vary.

These materials are provided by SAP SE or an SAP affiliate company for informational purposes only, without representation or warranty of any kind, and SAP SE or its affiliated companies shall not be liable for errors or omissions with respect to the materials. The only warranties for SAP SE or SAP affiliate company products and services are those that are set forth in the express warranty statements accompanying such products and services, if any. Nothing herein should be construed as constituting an additional warranty.

In particular, SAP SE or its affiliated companies have no obligation to pursue any course of business outlined in this document or any related presentation, or to develop or release any functionality mentioned therein. This document, or any related presentation, and SAP SE's or its affiliated companies' strategy and possible future developments, products, and/or platform directions and functionality are all subject to change and may be changed by SAP SE or its affiliated companies at any time for any reason without notice. The information in this document is not a commitment, promise, or legal obligation to deliver any material, code, or functionality. All forward-looking statements are subject to various risks and uncertainties that could cause actual results to differ materially from expectations. Readers are cautioned not to place undue reliance on these forward-looking statements, which speak only as of their dates, and they should not be relied upon in making purchasing decisions.

SAP Concur Release Notes		
Shared Ch	nanges	
Includes cross-product and site-wide changes for: Professional Edition, Standard Edition, and Small Business Edition		
Month	Audience	
Release Date: April 20, 2024 Initial Post: Friday, April 19, 2024	Client FINAL	

## Contents

elease Notes
Data Retention
**Ongoing** Pause and Resume Data Retention Site-Wide All Products   All Editions
File Transfer
Cipher Security Policy Change for Clients and Vendors (Postponed) All Products   All Editions
Financial Integration
Liability Account Mapping Removed (Xero) Expense, Invoice   Standard Edition
Home Page
**Ongoing ** SAP Concur Homepage Changes All Products   All Editions
Import/Extract
Attendee Import Updated Expense, Invoice, Request   Professional Edition
SAP Concur Integrations
Allocation Mapping for Funds and Grants Integration with Concur Solutions Expense, Request   Professional Edition
Profile Settings / Security1
**Ongoing** Temporary Security Changes to User Profile Travel, Expense, Invoice, Request   Professional & Standard
SAP Concur User Assistance1
**Ongoing** Links From the SAP Concur Solutions UI to Product Documentation Removed1
All Products   All Editions
SAP Fiori Themes1
**Ongoing** SAP Fiori Horizon Themes for Concur Mobile and Web

lanned Changes	19
Authentication	19
**Planned Changes** HMAC Authentication to be Decommissioned All Products   All Editions	. 19
**Planned Changes** Legacy Authentication Retirement All Products   All Editions	. 20
**Planned Changes** Sign In To SAP Concur Without a Password All Products   All Editions	20
**Planned Changes** Two-Factor Authentication Enhancements All Products   All Editions	. 22
Data Retention	23
**Planned Changes** New Year-End Time Basis Option All Products   All Editions	23
File Transfer	24
**Planned Changes** New IP Addresses for DNS Endpoints All Products   All Editions	. 24
Financial Integration	25
**Planned Changes** QuickBooks Online Legacy Integration Migration Expense, Invoice   Standard Edition	25
SAP Concur	26
**Planned Changes** New SAP Concur Outbound IP Addresses to be Added All Products   All Editions	. 26
SAP Concur User Assistance	27
**Planned Changes** SAP Concur Product Documentation Moving to the SAP Help Por	
All Product   All Editions	
lient Notifications	29
Accessibility	
Accessibility Enhancements	
Gender Diversity	
Gender Diversity Planned Features and Changes	
In-Product User Assistance	
Client Customized Content	
Subprocessors	
SAP Concur Non-Affiliated Subprocessors	
Supported Browsers	
Supported Browsers and Changes to Support	

Additional Release Notes and Other Technical Documentation	1
Online Help3	31
SAP Concur Support Portal – Selected Users	31

## Legal Disclaimer

The information in this presentation is confidential and proprietary to SAP SE or an SAP affiliate company and may not be disclosed without the permission of SAP SE or the respective SAP affiliate company. This presentation is not subject to your license agreement or any other service or subscription agreement with SAP SE or its affiliated companies. SAP SE and its affiliated companies have no obligation to pursue any course of business outlined in this document or any related presentation, or to develop or release any functionality mentioned therein. This document, or any related presentation and SAP SE or an SAP affiliate company's strategy and possible future developments, products and or platforms directions and functionality are all subject to change and may be changed by SAP SE and its affiliated companies at any time for any reason without notice. The information in this document is not a commitment, promise or legal obligation to deliver any material, code or functionality. This document is provided without a warranty of any kind, either express or implied, including but not limited to, the implied warranties of merchantability, fitness for a particular purpose, or non-infringement. This document is for informational purposes and may not be incorporated into a contract. SAP SE and its affiliated companies assume no responsibility for errors or omissions in this document, except if such damages were caused by SAP SE or an SAP affiliate company's willful misconduct or gross negligence.

All forward-looking statements are subject to various risks and uncertainties that could cause actual results to differ materially from expectations. Readers are cautioned not to place undue reliance on these forward-looking statements, which speak only as of their dates, and they should not be relied upon in making purchasing decisions.

## **Release Notes**

This document contains shared release notes and planned changes. Shared release notes and planned changes document features and changes that apply to SAP Concur solutions site-wide or to multiple SAP Concur products and services. They include but are not limited to:

- Security-related features and changes such as annual security certificate renewals and changes in support for security ciphers and protocols.
- Site-wide UI features and changes such as changes to the home page, changes to the site header or footer, or the implementation of new site-wide UI themes.
- Sign-in process features and changes such as the addition or removal of signin features, URL changes, and domain name changes.
- Production and test environment features and changes.
- Global settings or administration page features and changes such as the addition of new site-wide settings or changes to the design of the administration pages.
- Changes to processes such as where and when release notes are published.

For New Features and Changes that apply to a single product and/or service see the release notes for that product or service. Links to the product and service-specific release notes can be found on the following pages:

- Professional Edition
- Standard Edition

## **Data Retention**

### **\*\*Ongoing\*\* Pause and Resume Data Retention Site-Wide**

Information First Published	Information Last Modified	Feature Target Release Date
March 18, 2024	April 12, 2024	March 31, 2024
Any changes since the prev	ious monthly release are highlighted	in yellow in this release note.

#### Applies to:

#### **All Products | All Editions**

#### Overview

On March 31, 2024, SAP Concur implemented the Data Retention pause and resume feature. This feature enables data retention administrators to pause and resume data retention activity site wide.

#### **BUSINESS PURPOSE / CLIENT BENEFIT**

This change provides the data retention administrator more flexibility and control over the SAP Concur data retention feature.

#### Admin Experience

After they have configured the data retention feature for their site, the data retention administrator can pause and resume the SAP Concur Data Retention feature. This option pauses data retention activity for the entire site.

Before pausing or resuming data retention:

- Administrators from different parts of the client's business should coordinate with each other.
- Client administrators should consider the impact of pausing or resuming data retention on policies with different timeframes.
- **IMPORTANT**: To avoid non-compliance with internal or external Data Protection and Privacy requirements, Data Retention should not be paused for periods of time longer than is necessary. The client administrator is responsible for pausing and resuming their data retention activity.

ata Rete	ntion		
Settings	Monitor		
Pause All Deletic	on		Pause Specific User
Use Pause functionali Pause All Data Del		oing data detention processes of ALL data.	Hold can be placed on a specific user so that none of that user's data will be impacted (removed) by the Data Retention process. To temporarily pause the deletion of data for a specific user, go to Manage Users Page

**NOTE:** The Data Retention pause and resume feature is only intended for short term use. When applicable, the **Hold User** feature, which pauses data retention for a specific user, should be used.

#### Configuration / Feature Activation

After they have configured SAP Concur data retention, this option is automatically available to the data retention administrator.

## **File Transfer**

## Cipher Security Policy Change for Clients and Vendors (Postponed)

Information First Published	Information Last Modified	Feature Target Release Date
February 9, 2024	April 19, 2024	To Be Determined
Any changes since the prev	ious monthly release are highlighted	in yellow in this release note.

#### **Applies to:**

#### All Products | All Editions

#### Overview

This release note is intended for technical staff responsible for file transmissions with SAP Concur solutions. For our clients and vendors participating in data exchange through SFTP, SAP Concur plans to make changes that provide greater security for those file transfers.

On April 16, 2024, between 9:30 AM – 10 AM ET, SAP Concur updated its file transfer security policy from TransferSecurityPolicy-2020-06 to TransferSecurityPolicy-2022-03. Due to the volume of clients not prepared for the new security policy, at approximately 11:35 AM ET on April 17, 2024, SAP Concur rolled back to TransferSecurityPolicy-2020-06.

**NOTE:** A new timeline will be determined and published in future release notes.

This release note pertains to the following file transfer DNS endpoints:

- EU2 AWS Transfer Site: mft-eu2.concursolutions.com
- US2 AWS Transfer Site: mft-us2.concursolutions.com
- For more information about transfer security policies, including a list of supported cryptographic algorithms, refer to <u>Security polices for AWS</u> <u>Transfer Family</u> and <u>Cryptographic Algorithms</u> on the AWS documentation web site.

#### Configuration / Feature Activation

A new timeline for this change will be published in future release notes. Before this change is implemented, clients must move to supported SFTP client software.

For more information about SAP Concur file transfers, refer to <u>Shared: AWS</u> <u>File Transfer for Clients and Vendors</u>.

## **Financial Integration**

#### Liability Account Mapping Removed (Xero)

Information First Published	Information Last Modified	Feature Target Release Date
April 19,2024		April 25, 2024
Any changes since the prev	ious monthly release are highlighted	in yellow in this release note.

#### **Applies to:**

#### Expense, Invoice | Standard Edition

#### **Overview**

Because SAP Concur does not use the accounts payable liability account to post reports or invoices to Xero, the liability account mapping function has been removed from these areas of the SAP Concur integration with Xero accounting.

This change reduces the number of steps required to implement the Xero accounting integration.

#### Admin Experience

#### **CONCUR EXPENSE**

The **ERP Liability Account Code** field is no longer present on the **Employee Reimbursements** page.

For which country/region are you setting the employee payment method? Which currency do you plan to reimburse these employees with?	AUSTRALIA 🗸
Which currency do you plan to reimburse these employees with?	
	Australia, Dollar
Which payment method will you use to reimburse these employees? We will use this information to helo you export payment data from Concur.	Company Check (via Accounts Payable)
Chedule Accounting How do you want your transactions to appear in your ERP? BILL	~

#### **CONCUR INVOICE**

The **Invoice ERP Liability Account Code** field is no longer present on the **Accounting** page in Product Settings.

Expense & Invoice Settings Company +	
Accounting	
Tell us about your company and we'll customize Concur to work bast for you.	
Save	
Select your company's industry	
Energy and Utilities	
Select your accounting software	
Intuit QuickBooks Online	
You are currently connected to SAP Testing CO-123146376969944	
No. 200 Date	
<u>My_ERP.Data</u> Click here to see the ERP data currently integrated with Concur.	
Do you want to refresh your connection to your financial system?	
Reconnect to Financial System	
Do you want to disconnect from your financial system?	
Disconnect from Financial System	
For Expense, does your business post expenses to alternate account codes based on information about your employees or the expenses they incur?	
We do not have alternate account codes	
Does your company use items list in your ERP?	
Yes we use items.	
Do you want to include expense receipts and invoice images when posting to your ERP?	
Yes 🗸	
For Invoice, does your business post expenditures to alternate account codes based on information about your employees or their purchases?	
We do not have alternate account codes	
Invoice ERP Liability Account Code	
Accounts Payable(A.P 0)	

#### Configuration / Feature Activation

This change occurs automatically.

## **Home Page**

### **\*\*Ongoing \*\* SAP Concur Homepage Changes**

Information First Published	Information Last Modified	Feature Target Release Date
December 4, 2020	April 12, 2024	Ongoing
Any changes since the prev	ious monthly release are highlighted	in yellow in this release note.

#### Applies to:

#### **All Products | All Editions**

#### Overview

In Q4, 2021, SAP Concur began redirecting clients to a new homepage. The appearance of the new homepage is identical to the previous SAP Concur homepage.

The new homepage has enhanced functionality when services become temporarily unavailable.

The roll out of the new homepage is phased:

**Phase 1:** In October of 2021, SAP Concur began redirecting Concur Expense, Concur Invoice, and Concur Request clients in the US Datacenter to the new homepage.

**Phase 2:** In December 2021, SAP Concur began redirecting Concur Expense, Concur Invoice, and Concur Request clients in the EU Datacenter to the new homepage.

**Phase 3:** In Q1 2024, SAP Concur began redirecting the remaining clients in the US and EU datacenters to the new homepage. This process is ongoing. The remaining clients include those with Concur Travel standalone or Concur Travel with Expense, Invoice, and/or Request.

#### **BUSINESS PURPOSE / CLIENT BENEFIT**

This change ensures that the SAP Concur homepage is available even when some services are unavailable and improves the consistency of the sign in experience.

#### What the User Sees

With the old homepage, when a user signs into their SAP Concur products, they see their homepage.

**NOTE:** The appearance of the homepage varies depending on which products and services are enabled for the client and the permissions assigned to the user.

#### **Example Home Page**

AP Concur 🖸 Home 👻			0
SAP Concur C	+ 02 New Authorization Requests	00 00 01 Invoices Available Open Expenses Reports	
My Tasks			
00 Required Approvals →	00 Available Expenses →	01 Open Reports	<b>→</b>
Great! You currently have no approvals.	You currently have no available expenses.	Travel Expense	
HE BEST RUN SAP Con	cur 🖸		

If some products or services are unavailable while other products and services are up and running, a modified version of the user's homepage similar to the following appears:

able to use some services. The tiles below show green if the servi You may try using a service by clicking	unfortunately one or more of our services ap ce appears to be working, and red if the service a its tile or the associated menu option. Services t , you can log out and try again at a later time.		we work to fix the outage, you still may be
MY APPLICATIONS	Requests	✔ Travel	Expense
Invoice	✓ App Center		

After a client is migrated to the new homepage, if one or more services are unavailable, when a user signs in to their SAP Concur products, they see the usual homepage, but if the user navigates to a page for a service that is unavailable, they will see a page similar to the following:



After migration to the new homepage, if all services are available, this change is transparent to the user and they see a homepage that is identical to the premigration homepage.

#### Configuration / Feature Activation

This change occurs automatically; there are no configuration or activation steps.

## Import/Extract

## **Attendee Import Updated**

Information First Published	Information Last Modified	Feature Target Release Date
April 19, 2024		April 18, 2024
Any changes since the prev	ious monthly release are highlighted	in yellow in this release note.

#### Applies to:

#### Expense, Invoice, Request | Professional Edition

#### Overview

Beginning on April 18, 2024, when the Attendee Import job is run and Attendee Import data is imported, data in the **YTD Total** field is not updated.

Previously, the **YTD Total** field was updated when the job was run.

#### Configuration / Feature Activation

This change occurs automatically.

For more information about the Attendee Import job, refer to the <u>Shared:</u> <u>Attendee Import V2 Specification</u>.

## **SAP Concur Integrations**

## Allocation Mapping for Funds and Grants Integration with Concur Solutions

Information First Published	Information Last Modified	Feature Target Release Date
April 19, 2024		April 20, 2024
Any changes since the prev	ious monthly release are highlighted	in yellow in this release note.

#### **Applies to:**

#### Expense, Request | Professional Edition

#### Overview

Allocation mapping is now available for the Funds and Grants Integration with Concur Solutions. The Funds and Grants Integration with Concur Solutions enables automatic funds check and funds reservation against funds, grants, and budgets maintained within SAP. When the Funds and Grants Integration with Concur Solutions creates an obligation, the funds in the SAP financial system are reserved at the allocation level. Allocation mapping ensures the cost objects for allocations are mapped to the correct custom fields used for funds reservations in Concur Request and Concur Expense, so that data flows correctly from Concur Request to Concur Expense to the SAP financial system to properly create funds reservations.

Sometimes the allocation forms and information collected in Concur Expense and Concur Request are not an exact match. Allocation fields are not always relevant to the funds reservations. Allocation mapping allows the administrator to define elements that are relevant to the funds reservation, and then map these definitions to the custom fields on allocation forms.

Allocation mappings are managed on the new **Allocation Mapping** tab on the **Funds and Grants Integration** page in Tools (**Administration > Tools > Configuration**).

Users assigned to the Expense Configuration Administrator user role can access the new **Allocation Mapping** tab on the **Funds and Grants Integration** page in Tools.

#### Administrator Experience

With this update, a new tab, **Allocation Mapping**, is added to the **Funds and Grants Integration** page in Tools (**Administration > Tools > Configuration**).

Financial	Systems	Allocation Mappi	ng	
Allocat	ion Mapp	ing		Activate Allocation Mapping
reservatio sume that	n must be de all allocated uest and exp	fined and mapped to	a field in each allocation form. For m	stem elements that contribute to a funds nissing or incomplete mappings, we will as- tion may occur if there is a mismatch be-
Add Ma	apping	lit Delete		
Add Ma	apping Ec		Default Allocation Form	Default Request Allocation Form
Add Ma			Default Allocation Form System ID (Custom 11)	Default Request Allocation Form Custom 01-SystemID
	Definition			•
	Definition System ID	Code	System ID (Custom 11)	Custom 01-SystemID

**NOTE:** Each allocation form must have allocation mappings defined for the cost objects and Concur Expense and Concur Request custom fields associated with the funds reservations.

On the **Allocation Mapping** tab, you can add, edit, and delete allocation mappings. Once the allocation mappings are completed, you can activate the allocation mappings by clicking the **Activate Allocation Mapping** button.

New allocation mappings are created by clicking the **Add Mapping** button. Clicking the **Add Mapping** button opens the **Create New Mappings** dialog, where you can add an individual allocation mapping.

Create New Mappings	×
	* Indicates required field
Definition Name*	
System ID	
Name of the data element in the financial system	
Default Allocation Form Field*	
System ID (Custom 11)	~
Choose a field from the form to map	
Default Request Allocation Form Field <sup>*</sup>	
Custom 01-SystemID	~
Choose a field from the form to map	
	Cancel

The functionality previously available on the **Configuration** page is now available on the **Financial Systems** tab on the **Funds and Grants Integration** page.

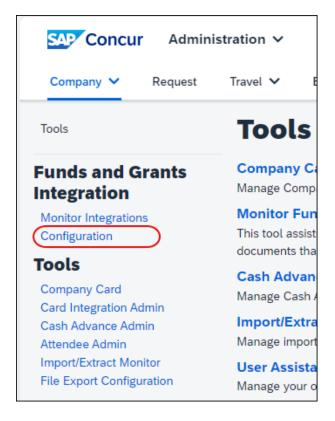
**BEFORE:** 

Configuration		
<b>Configure Funds and C</b> This tool assists with configuring response data and monitoring tool and creation of r	es generated by the financial system, obligations	• New Configuration
Default Configuration	DE & US Acquisitions	
Global China India	Deutschland US	
SAP ERP solution	Non SAP ERP solution	

#### AFTER:

Financial Systems	Allocation N	Mapping			
Financial System Configure response ha		rvation data for	each integrated financial	system.	• New Configuration
Hello World Fin System	nancial	New C	Custom Integration	ו	

You can access the **Funds and Grants Integration** page in Tools by clicking the **Configuration** link in the **Funds and Grants Integration** section.



#### Configuration / Feature Activation

These changes occur automatically. In order to access the **Allocation Mapping** tab, the Funds and Grants Integration must be enabled for your organization, and you must be assigned to the applicable user roles.

For more information about the SAP Funds and Grants integration with Concur Solutions, refer to the *Shared: Funds and Grants Integration with Concur Solutions Setup Guide for Professional Edition.* 

## **Profile Settings / Security**

## **\*\*Ongoing\*\* Temporary Security Changes to User Profile**

Information First Published	Information Last Modified	Feature Target Release Date					
July 6, 2023	December 8, 2023	June 28, 2023					
Any changes since the previous monthly release are highlighted in yellow in this release note.							

#### Applies to:

#### Travel, Expense, Invoice, Request | Professional & Standard

#### Overview

The evolving cybersecurity landscape requires that SAP Concur temporarily adopt the following security measures when editing the following profile options for an end-user:

#### End User Experience

#### Email 1

- If an end user changes an email address in the Email Addresses section of the My Profile - Personal Information page, a confirmation email is sent to both the old and updated email addresses. For example, if a user changes the email address associated with Email 1, a confirmation email is sent to both the previous (changed) and new Email 1 addresses. And if the Email 2 email address is changed, a confirmation email is sent to both the old and new Email 2 email addresses.
- Existing profile settings that prevent the email change notification from being sent are ignored and the emails are sent to the end-user as stated in the previous bullet.

#### Last Name

- End users who sign in via SSO: End users who sign in to SAP Concur Solutions via SSO can update the Last Name field on the My Profile -Personal Information page.
- End users who sign in using a username and password: The system prevents users who sign in using a username and password from updating the Last Name field on the My Profile Personal Information page. An administrator can change the information in the Last Name field through the User Administration page.

#### Administrator Experience

- Administrators can still change the **Last Name** field of a user's profile through the **User Administration** page.
- Administrators can also continue to update the **Last Name** field of a user's profile through the Concur API, import file, and feed options.

#### BUSINESS PURPOSE / CLIENT BENEFIT

These changes help to ensure the integrity of SAP Concur client data.

#### Accounts Disabled by SAP Concur

During routine monitoring activities, SAP Concur may notice abnormal changes to user profiles including name, primary email address, secondary email address, and potentially fraudulent travel bookings. The accounts within your environment that may be linked to fraudulent activity may be disabled. To reenable these accounts, please work directly with your account administrator, or SAP Concur Support. We encourage all clients to adhere to strong password security measures and configurations. For further information, please visit the Password Security article on the SAP Help Portal <u>Password Security | SAP Help Portal</u>.

#### Configuration / Feature Activation

This security change is enforced by default for all applicable products. No change to this behavior is available to the client at this time and the client will be notified of any changes they may need to make in a future release.

**IMPORTANT:** These changes are temporary and will be reversed in the future: clients will be informed of these changes in a subsequent release.

## SAP Concur User Assistance

## **\*\*Ongoing\*\*** Links From the SAP Concur Solutions UI to Product Documentation Removed

Information First Published	Information Last Modified	Feature Target Release Date				
May 12, 2023	March 09, 2024	End of March 2024				
Any changes since the previous monthly release are highlighted in yellow in this release note.						

#### Applies to:

#### All Products | All Editions

#### Overview

Some pages in the SAP Concur solutions UI included links to product documentation or other content. To better align with SAP best practices, in June 2023, SAP Concur began removing direct links from the SAP Concur solutions UI that point to product documentation on concurtraining.com. This process will be completed at the end of March 2024. **NOTE:** The SAP Help Portal is the central source for all product documentation, release notes, and other content. SAP Concur clients can use the <u>SAP Concur</u> page on the SAP Help Portal to find the complete library of SAP Concur solutions documentation.

#### **BUSINESS PURPOSE / CLIENT BENEFIT**

This change is being made for the following reasons:

- This change better aligns with SAP best practices.
- Links to product documentation from the SAP Concur solutions UI point to English-only content. This experience is not optimal for users that view the UI in languages other than English.
- Direct links to a single document prevent the user from viewing and navigating the entire content library.
- SAP Concur plans to move its product documentation from concursolutions.com to the SAP Help Portal.
  - For more information, refer to the *\*\*Planned Changes\*\* SAP Concur Product Documentation Moving to the SAP Help Portal* release note in this document.

#### Admin and End-User Experience

Links to product documentation on concursolutions.com—for example, links to SAP Concur user and setup guides—will be removed from SAP Concur solutions UI pages.

#### Example

Company - Expense Invoic	e
Company Admin Home	User Import
Company Admin User Administration User Administration Add User Self-Registration Setup Self-Registration Approval Send Mobile Instructions User Permissions Data Retention Data Retention	Upload File       Review Import Results         The User Import can be used to import new users and update existing user information.         The User Import requires Microsoft Excel and a user import template formatted to your organization's specifications.         To download the user import base template:         1. Make sure all other Excel spreadsheets are closed.         2. Click on one of the following template link:         User Import Information , Credit Card Information , Bank Account Information .         3. Save the file to your computer.         4. Open the file using Microsoft Excel.         You can enter user data directly in this file, or use it as a guide to generate the user import spreadsheet.         Note: all cells in the spreadsheet must be formatted as text to prevent loss of data.         Refer to the User Guide for detailed information on how to populate the spreadsheet.         To upload a user import spreadsheet:         1. Click Browse         2. Locate the user import spreadsheet and click Open.         3. Click Upload Your Data
	Choose File No file chosen Upload Your Data

#### Configuration / Feature Activation

This change was made in phases, starting in 2023. The process of removing the links will be completed at the end of March 2024.

## **SAP Fiori Themes**

#### **\*\*Ongoing\*\* SAP Fiori Horizon Themes for Concur Mobile and Web**

Information First Published	Information Last Modified	Feature Target Release Date					
February 10, 2023	April 12, 2024	April 10 - 22, 2024					
Any changes since the previous monthly release are highlighted in yellow in this release note.							

#### Applies to:

#### All Products | All Editions

#### Overview

SAP Concur has adopted the SAP Fiori with Horizon visual design theme family as the default appearance for SAP Concur solutions.

Implementation of the SAP Fiori with Horizon visual design theme impacts the look and feel of SAP Concur solutions by updating fonts, font sizes, icons, colors, and shapes. In addition, in both the SAP Concur mobile and web UI, navigation from the home page is slightly modified.

Introduction of the new design themes was phased and began on May 20, 2023. The new themes will be fully implemented between April 10 and April 22, 2024. With the implementation of the new themes, the legacy (Gateway) theme will be decommissioned.

#### BUSINESS PURPOSE / CLIENT BENEFIT

These changes improve the overall user experience, better support accessibility features, and help provide a consistent user experience across all SAP products.

#### Admin Experience

#### MOBILE

SAP Concur has implemented SAP Fiori with Horizon in the Mobile app.

#### WEB UI

SAP Concur began implementing SAP Fiori with Horizon themes in phases beginning in May 2023

Between April 10 and April 22, SAP Concur will decommission the legacy Concur Gateway theme. When it is decommissioned, Morning Horizon becomes the default theme and end users can choose between Morning Horizon, Evening Horizon, and high contrast themes. The Gateway theme and **Theme Settings** are no longer available. Users who have not yet enabled Horizon for Fiori themes are automatically switched to Morning Horizon.

**NOTE: Clients with SAP Fiori Quartz themes**: On October 2, 2023, SAP Concur decommissioned the SAP Fiori 3 Quartz themes and clients with SAP Fiori 3 Quartz themes were automatically switched to the SAP Fiori with Horizon visual themes.

#### End User Experience

With the SAP Fiori with Horizon visual design themes, the overall look of SAP Concur solutions is updated with new fonts, icons, colors, and shape design.

#### LEGACY PAGE DESIGN EXAMPLE

SAP Concur C Requests	Travel	Expense	Invoice	Approvals	Reporting - A	pp Center		Administi	ation •   Help • Profile • 💄
SAP Concur C				+ New	<b>00</b> Required Approvals	03 Authorization Requests	00 Invoices	<b>00</b> Available Expenses	01 Open Reports

#### SAP FIORI WITH HORIZON DESIGN EXAMPLE

Concur Home Y							0	CS
SAP Concur		+ New	00 Required Approvals	02 Authorization Requests	00 Invoices	00 Available Expenses	00 Open Reports	
My Tasks								
00 Required Approvals	→ 00 <sup>4</sup>	Available Exp	enses	→	00 Open	Reports		→
Great! You currently have no approvals.	You current	y have no availabl	e expenses.	Y	ou currently have n	o open reports.		

Navigation from the SAP Concur home page is also slightly modified so that it is simpler and more consistent with other SAP products.

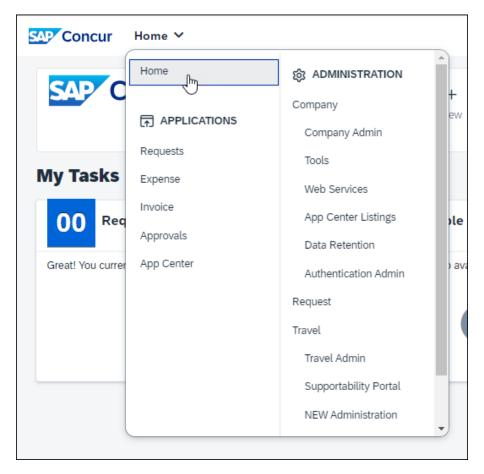
#### LEGACY HOME PAGE NAVIGATION

With the legacy theme, navigation from the home page relied on product tabs and the **Administration** menu.

SAP Concur C	Requests	Travel	Expense	Invoice	Approvals	Reporting <del>-</del>	App Center		Administr	ration
SAP Concur	Ċ				+ New	<b>00</b> Required Approvals	03 Authorization Requests	00 Invoices	00 Available Expenses	0pen Reports

#### SAP FIORI WITH HORIZON HOME PAGE NAVIGATION

With the SAP Fiori with Horizon visual design theme, navigation from the Concur home page to Concur product and administration pages is consolidated in the **Home** menu.



#### Configuration / Feature Activation

SAP Concur implemented these changes through a phased approach that began in May 2023 and will be completed between April 10 and April 22, 2024.

## **Planned Changes**

The following features and changes are targeted for future releases. SAP Concur solutions reserves the right to postpone implementation of – or completely remove – any enhancement/change mentioned here.

## Authentication

### **\*\*Planned Changes\*\* HMAC Authentication to be Decommissioned**

Information First Published	Information Last Modified	Feature Target Release Date					
December 1, 2023		Q3 2024					
Any changes since the previous monthly release are highlighted in yellow in this release note.							

#### Applies to:

#### All Products | All Editions

#### Overview

SAP Concur support for Hash-Based Message Authentication Code (HMAC) was deprecated in July 2021. In Q3 of 2024 the HMAC service will be decommissioned and authentication to SAP Concur solutions through HMAC will no longer work.

SAP Concur provides a Single Sign-On self-service option that enables client admins to setup their SAML v2 connections without involving an SAP Concur support representative. SAML v2 supports the use of multiple identity providers.

For more information about the Single Sign-On self-service option, refer to the <u>Shared: Single Sign-On Overview</u> and the <u>Shared: Single Sign-On Setup</u> <u>Guide</u>.

#### ACTION REQUIRED

If you are already using SSO or another supported authentication method other than HMAC, you do not need to take any action.

If you are using only HMAC to access SAP Concur solutions, to avoid disruption of service, you must update your authentication method before HMAC is decommissioned in Q3 of 2024.

If users attempt to authenticate to SAP Concur solutions through HMAC after the HMAC service is decommissioned in Q3 of 2024, they will be denied access.

#### BUSINESS PURPOSE / CLIENT BENEFIT

This change provides better security and improved support for users logging in to SAP Concur products and services.

#### Configuration / Feature Activation

This change will occur automatically.

More information about this change will be provided in future release notes.

### **\*\*Planned Changes\*\* Legacy Authentication Retirement**

Information First Published	Information Last Modified	Feature Target Release Date					
March 18, 2024		July 11, 2024					
Any changes since the previous monthly release are highlighted in yellow in this release note.							

#### **Applies to:**

#### All Products | All Editions

#### Overview

Legacy Authentication was deprecated on February 4, 2017:

#### Pre-2017 Authorization Deprecated

SAP Concur plans to discontinue all support for this authentication method on July 11, 2024. To avoid disruption of service, clients who currently use Legacy Authentication should take immediate action to transition to JSON Web Token (JWT) authentication.

#### BUSINESS PURPOSE / CLIENT BENEFIT

This change improves the security of SAP Concur solutions.

#### Configuration / Feature Activation

This change will occur automatically.

#### **\*\*Planned Changes\*\* Sign In To SAP Concur Without a Password**

Information First Published	Information Last Modified	Feature Target Release Date	
February 9, 2024	April 12, 2024	Q2 2024	
Any changes since the previous monthly release are highlighted in yellow in this release note.			

#### Applies to:

#### All Products | All Editions

#### Overview

In Q2 2024, SAP Concur plans to enable users who sign in to SAP Concur solutions with a username and password to sign in without a password. When the feature is

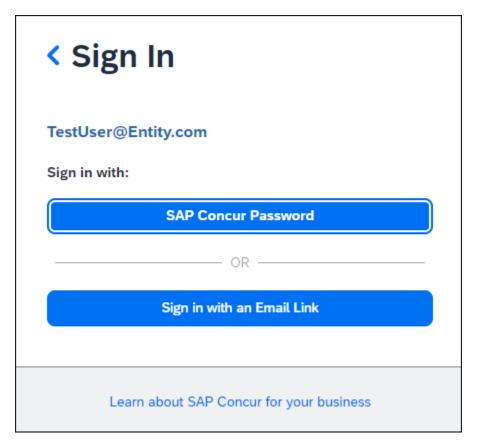
enabled, a user who does not want to enter a password during sign in can send a one-time link to the email address associated with their SAP Concur personal profile.

#### BUSINESS PURPOSE / CLIENT BENEFIT

For users who do not want to enter a password during sign in, this feature enables the user to sign in quickly and efficiently through a one-time link.

#### End-User Experience

After they enter their username, users have the option to sign in with an email link.



If they click **Sign in with an Email** Link, a sign-in link is sent to the **Email 1** and/or Email 2 email address configured in the Email Addresses section of the My Profile - Personal Information page in SAP Concur solutions.

Users who do not have access to the **Email Addresses** section of the **My Profile** – **Personal Information** page—for example, invoice-only users—must have a valid email address associated with their user account. The email address associated with their account can be confirmed by their company's Concur user administrator.

#### Configuration / Feature Activation

This change will occur automatically.

#### **\*\*Planned Changes\*\* Two-Factor Authentication Enhancements**

Information First Published	Information Last Modified	Feature Target Release Date
March 22, 2024		Q2 2024
Any changes since the previous monthly release are highlighted in yellow in this release note.		

#### Applies to:

#### **All Products | All Editions**

#### Overview

In Q2 2024, SAP Concur plans to implement enhancements to the instruction for the Two-Factor Authentication setup process.

#### **BUSINESS PURPOSE / CLIENT BENEFIT**

These changes improve the on-screen instructions when setting up Two-Factor Authentication.

#### End-User Experience

Users will be presented with more clear and concise instructions when setting up Two-Factor Authentication. For example, the setup screen will be updated to provide step-by-step instructions.

#### Before Example

#### **After Example**

< Sign In	< Sign In
and an inclusion of the	com Set Up Two-factor Authentication
Set Up Two-factor Authentication You must set up two-factor authentication to continue sign-in. Use your authenticator app (such as Microsoft Authenticator or Google Authenticator) to scan the QR code below.	Step 1: Download or open an authenticator app (such as Microsoft Authenticator, Google Authenticator or your company's preferred authenticator app).
	Step 2: In the authenticator app, add SAP Concur by scanning the QR code below or by entering the manual setup key.
Can't scan the QR code?	Show manual setup key
Set up manually with a key Authentication Code	Step 3: Enter the 6-digit code shown in the authenticator
	app
Sign In	Sign In
Need help signing in	Need help signing in
Learn about SAP Concur for your business	Learn about SAP Concur for your business

#### Configuration / Feature Activation

This change will occur automatically.

More information about these changes will be included in future release notes.

## **Data Retention**

#### **\*\*Planned Changes\*\* New Year-End Time Basis Option**

Information First Published	Information Last Modified	Feature Target Release Date	
March 18, 2024		Q2 2024	
Any changes since the previous monthly release are highlighted in yellow in this release note.			

#### Applies to:

#### All Products | All Editions

#### Overview

In Q2 of 2024, SAP Concur plans to add a new site-wide data retention time basis option, Year-end Date. This option enables the client administrator to specify that the data retention period for their site begins at the end of the year in which data is received.

Prior to this change, there was only one time basis for data retention, Record Anniversary Date (RAD). The RAD time-basis is based on each record's actual Anchor Date, not the end of the year in which the Anchor Date occurred. RAD is the default setting.

**NOTE:** There can only be one time basis selected for the entire SAP Concur entity.

#### BUSINESS PURPOSE / CLIENT BENEFIT

This change enables clients to align their data retention with regulations that stipulate that data retention periods begin at the end of the year data is received.

#### Admin Experience

When configuring the data retention feature, the administrator will choose which time basis to apply to their site. This setting can be changed but is always site wide.

If the admin chooses Year-end Date, they are prompted to set the month and day for the year-end retention time basis. The year end month and date can be set per retention policy in the same way that different retention timeframes can be set per policy. **IMPORTANT:** If their retention configuration uses the Year-end time basis with different values per policy for the year-end month and date, client administrators should coordinate with each other when using the Data Retention pause and resume feature.

To avoid non-compliance with internal or external Data Protection and Privacy requirements, data retention should not be paused for periods of time longer than is necessary.

The client administrator is responsible for pausing and resuming their Data Retention activity.

#### Configuration / Feature Activation

The new option will automatically be available to the Data Retention administrator.

## **File Transfer**

#### **\*\*Planned Changes\*\* New IP Addresses for DNS Endpoints**

Information First Published	Information Last Modified	Feature Target Release Date	
February 23, 2024	April 12, 2024	Future Release	
Any changes since the previous monthly release are highlighted in yellow in this release note.			

#### Applies to:

#### All Products | All Editions

#### Overview

In a future release, the DNS Endpoint IP addresses assigned to US2 (mftus2.concursolutions.com) will be changed. This change was originally targeted for April 27, 2024, but it has been postponed to a future release. Information about the new release target will be included in future release notes.

**NOTE:** On February 17, 2024, the DNS Endpoint IP addresses assigned to EU2 (mfteu2.concursolutions.com) were changed. For additional information, refer to the March 2024 Shared Changes release notes.

Because IP addresses are subject to change, for clients who allow list incoming network traffic, SAP Concur recommends allow-listing the DNS endpoint (mft-us2.concursolutions.com) rather than the associated IP addresses.

#### **BUSINESS PURPOSE / CLIENT BENEFIT**

This change helps to improve the security of SAP Concur solutions.

#### Admin Experience

This change is transparent to most clients.

Clients who allow-list IP addresses, must update their allow lists.

#### Configuration / Feature Activation

This change occurs automatically.

## **Financial Integration**

## **\*\***Planned Changes**\*\*** QuickBooks Online Legacy Integration Migration

Information First Published	Information Last Modified	Feature Target Release Date	
April 19, 2024		October 18, 2024	
Any changes since the previous monthly release are highlighted in yellow in this release note.			

#### Applies to:

#### Expense, Invoice | Standard Edition

#### Overview

SAP Concur plans to decommission the QuickBooks Online (QBO) legacy integration on October 18, 2024. Clients with QBO legacy must upgrade to the new QBO integration before the legacy integration is decommissioned.

The new QBO integration enables clients to fix posting issues and to post expense and invoice images. The QBO legacy integration does not provide these features.

- For information about upgrading from QBO legacy integration to the newer QBO integration, refer to the following knowledge base article: <u>How to move from QuickBooks Online Legacy to the Financial Integration</u> <u>Upgrade?</u>
- For more information about QBO integration with SAP Concur, refer to the <u>Concur Financial integration Resources</u> page.

#### End-user Experience

Beginning on May 9, 2024, In-product messaging will be presented to clients with the QBO legacy integration. The messaging will include a link to the "how to" guide for upgrading to the newer QBO integration.

#### Configuration / Feature Activation

Clients must upgrade to the newer QBO integration before October 18, 2024.

**NOTE:** All inflight expenses, reports, and invoices must be processed or deleted before the system can be upgraded.

## SAP Concur

#### **\*\*Planned Changes\*\* New SAP Concur Outbound IP Addresses to be Added**

Information First Published	Information Last Modified	Feature Target Release Date	
February 9, 2024	March 22, 2024	Q3 2024	
Any changes since the previous monthly release are highlighted in yellow in this release note.			

#### Applies to:

#### All Products | All Editions

#### Overview

In Q3 2024, SAP Concur plans to increase the outbound IP addresses used to transfer data from SAP Concur to clients.

Most clients will not need to take any action when this change is made. However, clients who use IP address allow lists to restrict inbound traffic from SAP Concur solutions, will need to add the new IP addresses to their allow lists.

#### BUSINESS PURPOSE / CLIENT BENEFIT

These changes help to ensure the stability, reliability, and availability of SAP Concur solutions.

#### Configuration / Feature Activation

This change will occur automatically. Most clients do not need to take an action. Clients who use allow lists must add the new IP Addresses to their allow lists.

More information about this change, including information about how to get the new IP addresses, will be included in future release notes.

## SAP Concur User Assistance

### **\*\*Planned Changes\*\* SAP Concur Product Documentation Moving** to the SAP Help Portal

Information First Published	Information Last Modified	Feature Target Release Date	
June 9, 2023	April 12, 2024	Q3 2024	
Any changes since the previous monthly release are highlighted in yellow in this release note.			

#### Applies to:

#### All Product | All Editions

#### Overview

Currently, most SAP Concur product documentation is published to concurtraining.com. SAP Concur User Assistance is targeting the third quarter of 2024 to publish **all** SAP Concur product documentation to the <u>SAP Help Portal</u>.

- **NOTE:** Some SAP Concur product documentation, such as the monthly admin summaries and end user help topics, is already published to the <u>SAP Help</u> <u>Portal</u>. The <u>SAP Help Portal</u> also provides links to the product documentation published to concurtraining.com. Clients are encouraged to bookmark and start using the SAP Help Portal now to access product documentation.
- **IMPORTANT**: In 2024, after the product documentation is moved to the <u>SAP</u> <u>Help Portal</u>, links and bookmarks that point to the **tech\_pubs** folder on concurtraining.com will stop working. Please update your links and bookmarks to the <u>SAP Help Portal</u> (https://help.sap.com/docs/SAP\_CONCUR).

The <u>SAP Help Portal</u> has improved search capabilities and there is a mechanism for customers to provide feedback. This change also aligns with SAP best practices for the publication of product documentation and prepares the content for future user assistance innovations.

#### Admin Experience

The SAP Concur solutions setup guides, user guides, and fact sheets will continue to be available from the concurtraining.com landing pages until the product documentation is moved to the <u>SAP Help Portal</u>.

Admins can find links to the full SAP Concur product documentation library from the <u>SAP Help Portal</u>.

Please be aware that during this transition there will be procedures and images that do not precisely match your implementation. For example, when SAP Fiori UI themes are implemented, home page navigation is consolidated under the SAP Concur **Home** menu.

For more information, refer to the <u>SAP Fiori with Horizon Visual Theme for</u> <u>SAP Concur Solutions</u> FAQ.

#### **TERMINOLOGY**

Term	Details	
<mark>Draft</mark>	A document version (for Release Notes and other content such as guides or SAP Help Portal topics) that contains text that has yet to be finalized.	
	<b>Note:</b> The <u>Release Calendar</u> provides the dates for when SAP Concur plans to publish Draft content to customers.	
Final	A document version (for Release Notes and other content such as guides or SAP Help Portal topics) that contains text that has been finalized. <b>Note</b> : The <u>Release Calendar</u> provides the dates for when SAP Concur plans to publish Final content to customers.	
Production	A location where content is visible to everyone, specifically the <u>SAP Help</u> <u>Portal.</u> Note: The <u>Release Calendar</u> provides the dates for when SAP Concur	
	plans to publish Draft content to customers.	
Preview	Release Notes that describe product changes, for which customers should prepare, that have a target date in the future. Formerly known as Planned Changes release notes.	
Planned Changes	This term will be replaced with Preview after the migration.	
Target Date	The date when SAP Concur plans to make a product change available to customers.	

#### End-User Experience

End users who access help topics from within SAP Concur solutions will not experience any changes because those help topics are already available from the <u>SAP Help Portal</u> through links provided in the products.

#### Configuration / Feature Activation

The location change will happen automatically. In most cases, there are no configuration or activation steps.

#### ACTION ITEM

Update any custom configuration you have that references the **tech\_pubs** folder on concurtraining.com (https://www.concurtraining.com/customers/tech\_pubs/\*) to point to the <u>SAP Help Portal</u> (<u>https://help.sap.com/docs/SAP\_CONCUR</u>) instead. Custom configurations that might be impacted by this change can come from several sources such as Training Admin, Company Info, and the new travel evolution Configurable Message Boards.

The exact date that the product documentation will be available on the <u>SAP Help</u> <u>Portal</u> will be provided in future release notes.

## Accessibility

## **Accessibility Enhancements**

SAP implements changes to better meet current Web Content Accessibility Guidelines (WCAG). Information about accessibility-related changes made to SAP Concur solutions is published on a quarterly basis. You can review the quarterly updates on the <u>Accessibility Updates</u> page.

## **Gender Diversity**

#### **Gender Diversity Planned Features and Changes**

SAP Concur is committed to supporting gender diversity. Over time we plan to implement product changes to help ensure that SAP Concur solutions support gender non-binary users. These changes will include but are not limited to support for preferred names, non-binary gender options in travel preferences, and non-binary titles.

These planned changes reflect <u>SAP's commitment to supporting gender diversity</u> and enable gender non-binary users to enter consistent information when making travel arrangements and entering personal information into SAP Concur solutions.

Timelines and details about these ongoing changes will be provided in the <u>SAP</u> <u>Concur release notes</u>.

## **In-Product User Assistance**

#### **Client Customized Content**

If your company creates customized content for SAP Concur solutions through a user assistance tool such as SAP Enable Now or Concur User Assistant by WalkMe, the changes described in these release notes might affect your customized content. SAP Concur recommends reviewing the monthly release notes for all of your SAP Concur solutions as well as the Shared Changes Release Notes to confirm whether any of the planned or released changes might impact your internal, customized content.

If any changes in a release impact your content, work with your internal teams to update your content accordingly.

## Subprocessors

#### SAP Concur Non-Affiliated Subprocessors

The list of non-affiliated subprocessors is available from the SAP Sub-processors / Data Transfer Factsheets page.

#### • To access the SAP Concur Sub-processors List:

- Click the following link to navigate to the SAP Sub-processors / Data Transfer Factsheets page: SAP Sub-processors / Data Transfer Factsheets
- 2. Sign in to the SAP Support Portal using your Support User ID (S-user) and password.

**NOTE:** SAP customers must sign in to the SAP Support Portal using their Support User ID (S-user) and password. For information about S-User IDs, <u>Your New Support User ID (S-user)</u> and to the <u>Learn All About S-</u> <u>User IDs</u> blog post.

- 3. On the *SAP Sub-processors / Data Transfer Factsheets* page, type "Concur" in the **Search** field.
- 4. In the **Title** column, click **SAP Concur Sub-processors List**.

If you have questions or comments, please reach out to: <u>Privacy-Request@Concur.com</u>

## **Supported Browsers**

#### Supported Browsers and Changes to Support

When changes to browser support are planned, information about those changes will also appear in the <u>Shared Planned Changes</u> release notes.

For information about supported browsers and planned changes to supported browsers, refer to the <u>Concur Travel & Expense Supported Configurations</u> guide.

## Additional Release Notes and Other Technical Documentation

## **Online Help**

You can access release notes, setup guides, user guides, admin summaries, supported configurations, and other resources via the in-product Help menu or directly on the SAP Help Portal.

To access the full set of documentation for your product, use the links in the SAP Concur **Help** menu, or visit the <u>SAP Concur solutions page</u>.

SAP	Help Portal (Documentation)		$\equiv$
	CONCUT English (United States of America) 🔻	ing.	
This product 🔻	Search in all documents related to this product	Q ✓ Advanced Search	
			🛧 Favorite 🛭 📽 Share

## **SAP Concur Support Portal – Selected Users**

Access release notes, webinars, and other technical documentation on the SAP Concur support portal.

If you have the required permissions, **Contact Support** is available on the SAP Concur **Help** menu and in the SAP Concur page footer.



Click **Contact Support** to access the SAP Concur support portal, then click **Resources**.

- Click **Release/Tech Info** for release notes, technical documents, etc.
- Click **Webinars** for recorded and live webinars.

# © 2024 SAP SE or an SAP affiliate company. All rights reserved.

No part of this publication may be reproduced or transmitted in any form or for any purpose without the express permission of SAP SE or an SAP affiliate company.

SAP and other SAP products and services mentioned herein as well as their respective logos are trademarks or registered trademarks of SAP SE (or an SAP affiliate company) in Germany and other countries. Please see <a href="http://global12.sap.com/corporate-en/legal/copyright/index.epx">http://global12.sap.com/corporate-en/legal/copyright/index.epx</a> for additional trademark information and notices.

Some software products marketed by SAP SE and its distributors contain proprietary software components of other software vendors.

National product specifications may vary.

These materials are provided by SAP SE or an SAP affiliate company for informational purposes only, without representation or warranty of any kind, and SAP SE or its affiliated companies shall not be liable for errors or omissions with respect to the materials. The only warranties for SAP SE or SAP affiliate company products and services are those that are set forth in the express warranty statements accompanying such products and services, if any. Nothing herein should be construed as constituting an additional warranty.

In particular, SAP SE or its affiliated companies have no obligation to pursue any course of business outlined in this document or any related presentation, or to develop or release any functionality mentioned therein. This document, or any related presentation, and SAP SE's or its affiliated companies' strategy and possible future developments, products, and/or platform directions and functionality are all subject to change and may be changed by SAP SE or its affiliated companies at any time for any reason without notice. The information in this document is not a commitment, promise, or legal obligation to deliver any material, code, or functionality. All forward-looking statements are subject to various risks and uncertainties that could cause actual results to differ materially from expectations. Readers are cautioned not to place undue reliance on these forward-looking statements, which speak only as of their dates, and they should not be relied upon in making purchasing decisions.